



CONTENTS

	Page
Key figures of Hypo Landesbank Vorarlberg	3
Group management report in accordance with IFRS as at 31 March 2016	4
Consolidated financial statements in accordance with IFRS as at 31 March 2016	10
I. Statement of comprehensive income for the period from 1 January to 31 March 2016	10
II. Balance Sheet dated 31 March 2016	12
III. Statement of changes in shareholders' equity	13
IV. Condensed cash flow statement	13
V. Notes	13
Declaration of the statutory representatives with respect to the interim report per Section 87 (1) no. 3 Austrian Stock Exchange Act (BörseG)	26
Branch offices/subsidiaries	27

KEY FIGURES OF HYPO LANDESBANK VORARLBERG

Group reporting per IFRS:

in '000 EUR	(Notes)	31.03.2016	31.12.2015	Change	Change
				in '000 EUR	in %
Total assets		13,915,688	13,902,411	13,277	0.1
Loans and advances to customers (L&R)		9,177,407	9,061,358	116,049	1.3
Amounts owed to customers (LAC)		5,503,334	4,995,818	507,516	10.2
Liabilities evidenced by certificates (LAC)	(12)	2,460,613	2,402,602	58,011	2.4
Capital resources according to CRR	(20)	1,150,713	1,164,758	-14,045	-1.2
thereof core capital	(20)	873,017	874,848	-1,831	-0.2
Total capital ratio according to CRR	(20)	14.70%	14.87%	-0.17%	-1.1

in '000 EUR	(Notes)	01.01	01.01	Change	Change
		31.03.2016	31.03.2015	in '000 EUR	in %
Net interest income after loan loss provisions		47,030	32,220	14,810	46.0
Net fee and commission income	(3)	8,562	8,845	-283	-3.2
Net trading result	(5)	-452	243	-695	_
Administrative expenses	(6)	-25,111	-24,248	-863	3.6
Operating result before change in own credit risk		23,558	15,535	8,023	51.6
Earnings before taxes		17,027	102,095	-85,068	-83.3

Key figures (Notes)	01.01	01.01	Change	Change
	31.03.2016	31.03.2015	absolute	in %
Cost-Income-Ratio (CIR)	64.49%	46.67%	17.81%	38.2
Return on Equity (ROE)	9.77%	7.05%	2.73%	38.7
Employees (17)	721	736	-15	-2.0

The shareholders of Vorarlberger Landes- und Hypothekenbank Aktiengesellschaft (Hypo Landesbank Vorarlberg) as at 31 March 2016 are:

Shareholders	Total	Voting
	shareholding	rights
Vorarlberger Landesbank-Holding	76.0308%	76.0308%
Austria Beteiligungsgesellschaft mbH	23.9692%	23.9692%
Landesbank Baden-Württemberg	15.9795%	
Landeskreditbank Baden-Württemberg Förderbank	7.9897%	
Share capital	100.0000%	100.0000%

Rating*	Standard &	Moody's
	Poor's	
Long-term for liabilities with state deficiency guarantee	_	А3
liabilities without state deficiency guarantee	A-	Baa1
Short-term Short-term	A-2	P-2

^{*} In October 2015, Standard & Poor's (S&P) announced a new rating for Hypo Vorarlberg: "A-" for non-current liabilities and "A-2" for current liabilities, with a stable outlook. This makes us one of the best-rated banks in Austria. The Bank is currently rated "Baa1" by Moody's and this rating will remain in place for the time being.

GROUP MANAGEMENT REPORT IN ACCORDANCE WITH INTERNATIONAL FINANCIAL REPORTING STANDARDS (IFRS) AS AT 31 MARCH 2016

BANKING ENVIRONMENT

Global economy and euro zone

There was a difficult start to 2016, with the financial markets affected by concerns of a hard landing for the Chinese economy and falling oil prices. This led to substantial turbulence on the stock markets in particular after the turn of the year. The global economy is currently short on momentum. Although this is giving rise to considerable challenges, there is no risk of recession at present. As well as lower growth rates, the emerging economies are seeing an outflow of capital, but no capital flight. The developed economies are growing solid but with unspectacular rates.

Central bank policy again had a massive influence on the development of the financial markets in the first three months of the current year. While the response among investors to the Bank of Japan's announcement of negative interest rates in late January 2016 was a positive one, market participants were less enthused when the ECB failed to introduce additional quantitative easing measures to its current monetary policy in December. A more expansionary policy move followed in March 2016 in the form of a reduction in the key interest rate and an increase in the bond purchase volume accompanied by the expansion of the purchase programme for corporate bonds. This exceeded the expectations of the market, leading to the desired upturn in lending. The US Federal Reserve cited weak global economic development as the reason for postponing moves to increase its key interest rate further.

Austria

Domestic economic development is currently being curbed by the unfavourable external economic environment. However, this is expected to be offset by strong domestic economic drivers such as the tax reform and expenditure for refugees in the first half of 2016, enabling comparatively robust growth. The OeNB is forecasting GDP growth of 0.5 % in the first quarter of 2016, while WIFO is anticipating growth of 0.4 % compared with the previous quarter. Following on from the growth rate of 0.3 % in the fourth quarter of 2015, this means that the economy picked up pace once more at the start of the current year. This is based on rising domestic consumer and investment demand. Among other things, construction investment is picking up once again following a phase of weakness in the two previous years. According to WIFO, Austrian foreign trade continued to enjoy robust development in the first quarter of 2016 despite the flat international economy. According to Statistik Austria, inflation in Austria was at 0.7 % in March 2016.

Stock and bond markets

Following the turbulent start to the year, the stock markets appeared to find themselves firmly in a downward spiral. This trend was exacerbated by unconvincing economic news, with investors' prior year gains, and hence their risk budgets, quickly being exhausted and sales piling up as a result. The DAX in Frankfurt recorded its poorest opening week and its third-weakest January since 1988. The stock markets began recovering from mid-February onwards. Although the upward trend was supported by more positive economic data from the US, hopes of additional infusions of capital in China and rising oil prices, overall performance as at the end of March was negative.

On the bond market, euro bonds enjoyed positive performance at the start of the year thanks to strong demand. Yields on ten-year Austrian government bonds are now negative up to terms of eight years, while yields on good-quality corporate bonds are also in negative territory. In 2016, the European Central Bank's monetary policy will remain the main driver of yield development on the EUR bond market.

Commodities and currencies

In the commodities segment, too, the extensive quantitative easing measures announced by ECB President Mario Draghi triggered a turnaround in the trend. Following a dramatic fall of almost 50 % last year (high for 2015 in USD to year-end), the price of oil from the North Sea brand Brent recovered by around 8 %. Gold also bounced back, with the precious metal recording near-double-digit growth in EUR despite weak performance in March.

On the foreign exchange market, the euro strengthened against the Swiss franc and the US dollar to a similar extent in the first quarter. However, the euro weakened against the Japanese yen in the period to the end of March.

BUSINESS DEVELOPMENT

Income statement

In the period to 31 March 2016, Vorarlberger Landes- und Hypothekenbank Aktiengesellschaft (hereinafter also referred to as Hypo Landesbank Vorarlberg) generated earnings before taxes of TEUR 17,027 (31 March 2015: TEUR 102,095), thereby falling within the parameters of its medium-term forecasts. The significant change compared with the previous year is due in particular to the IFRS measurement gains recorded in 2015. The loss of confidence as a result of the HETA moratorium led to a widening of the spreads for Hypo Landesbank Vorarlberg's issues, which had a positive impact on the result from changes in the Bank's own credit risk in the previous year.

By contrast, the operating result before changes in the Bank's own credit risk increased by 51.6 % year-on-year to TEUR 23,558 in the first quarter of 2016 (previous year: TEUR 15,535). Hypo Landesbank Vorarlberg reported consolidated net income after taxes of TEUR 13,786 as at 31 March 2016 (previous year: TEUR 77,652). The Bank will continue to pursue its sustainable business model and conservative accounting policies.

As at 31 March 2016, net interest income after loan loss provisions amounted to TEUR 47,030 and was thus 46.0 % higher than in the previous year. While loan loss provisions amounted to TEUR 11,872 in the previous year (incl. HETA provision), the conservative accounting policy applied in the past led a reversal of loan loss provisions in 2016. Sufficient provisions were recognised for all identifiable risks.

Net fee and commission income amounted to TEUR 8,562 as at 31 March 2016 (-3.2 %). The net trading result declined from TEUR 243 in the previous year to TEUR -452 as a result of measurement effects. Administrative expenses amounted to TEUR 25,111 (first quarter of 2015: TEUR 24,248), while staff costs increased from TEUR 14,607 to TEUR 15,322. The head-count of 721 employees (weighted by employees' activity rate) was down 2.0 % compared with the previous year. Material expenses remained essentially unchanged year-on-year at TEUR 8,281.

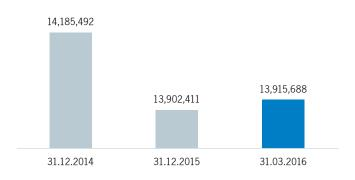
The ROE of 9.77 % and the total capital ratio according to CRR of 14.70 % serve to underline the fact that Hypo Landesbank Vorarlberg is a healthy, successful and efficient bank.

Balance sheet development

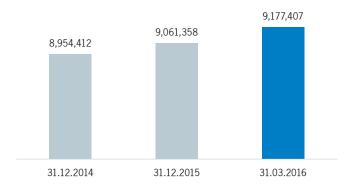
Total consolidated assets increased by 0.1 % year-on-year to TEUR 13,915,688 as at 31 March 2016 (2015: TEUR 13,902,411). TEUR 9,177,407 of this total was attributable to loans and advances to customers, representing an increase of 1.3 % as against 2015. Under liabilities and equity, liabilities to customers increased by 10.2 % in the first quarter of 2016 and

amounted to TEUR 5,503,334. Financial liabilities at fair value amounted to TEUR 3,055,929 as at 31 March 2016.

Development of total assets (in '000 EUR)



Development of loans and advances to customers (in '000 EUR)



Hypo Landesbank Vorarlberg already recognised provisions for the existing receivables from HETA – including the liquidity expected to be made available for Pfandbriefbank – in its results for 2014 and 2015. The Managing Board continues to assume that the guarantee of the state of Carinthia is valid and (at least partially) recoverable.

Capital resources

The paid-in capital of Hypo Landesbank Vorarlberg amounted to TEUR 165,453. Capital resources according to CRR amounted to TEUR 1,150,713 as at 31 March 2016. With a solvency ratio of 14.70 % (31 December 2015: 14.87 %) and a core capital ratio of 11.15 % (31 December 2015: 11.17 %), Hypo Landesbank Vorarlberg already fulfils the highest expansion level of the Basel III standards applicable since 1 January 2014. These figures are comfortable in light of the risk profile.

Despite this, the Managing Board will continue to pay particular attention to building up capital resources in order to ensure an excellent credit rating and hence favourable refinancing conditions for the future.

Panama Papers

Following the publication of the "Panama Papers" in early April 2016, with which Hypo Landesbank Vorarlberg was also linked, the Bank's offshore business is currently being examined by the FMA. The results of this examination are not yet available. However, the Managing Board is confident that the Bank conducted its business within the legal framework at all times. The Chairman of the Managing Board, Michael Grahammer, announced his resignation in response to the media's prejudgement of the Bank and of himself. At the request of the Supervisory Board, he will remain available to the Bank until the end of the year.

The Managing Board acknowledges the inquiry committee proposed by the Vorarlberg state parliamentary group of the SPÖ in late April but does not consider this to be a suitable instrument for reviewing the Bank's offshore strategy.

Rating of Hypo Landesbank Vorarlberg

In October 2015, Standard & Poor's (S&P) announced a new rating for Hypo Landesbank Vorarlberg: "A—" for non-current liabilities and "A—2" for current liabilities, with a stable outlook. This makes us one of the best-rated banks in Austria. The Bank is currently rated "Baa1" by Moody's and this rating will remain in place for the time being.

DEVELOPMENT BY SEGMENT

Corporate Customers/Public Sector

Hypo Landesbank Vorarlberg is the leading corporate bank in Vorarlberg. It offers its customers a broad mix of financing and investment solutions and can offer corresponding expertise in alternative financing via the capital markets in the form of the placement of promissory note loans and bonds. In cooperation with the European Investment Bank (EIB), Hypo Landesbank Vorarlberg passes on loans with attractive financing conditions to eligible small and medium-sized enterprises in particular. Foreign services and expert advice and support with regard to funding programmes and institutions round off the financing portfolio. Hypo Landesbank Vorarlberg also supports its customers with leasing, insurance and property services via its subsidiaries.

The development of corporate customer business, and particularly the low level of risk costs, serves to underline the robust state of the companies in Hypo Landesbank Vorarlberg's core markets. A conservative assessment is still pursued in lending business. In the first quarter of 2016, the Bank once again proved its value as a reliable financing partner for companies and the public sector, although there remained a pronounced reluctance with regard to investment activity. This trend has intensified in recent years, but the level of long-term financing has been maintained. There has been a sharp upturn in short-term financing in recent months.

Thanks to the higher overall financing volume, net interest income increased to TEUR 22,017 in the first quarter of 2016 (2015: TEUR 21,138). By contrast, net fee and commission income declined in the first quarter. This was due in particular to the performance of the stock exchanges and the resulting downturn in securities commission, as well as lower foreign exchange income. Development in the Corporate Customers segment in the first three months was extremely balanced across all markets. The earnings and volume development in Southern Germany was particularly notable. Overall, the Corporate Customers segment generated earnings before taxes of TEUR 19,204 as of 31 March 2016, up 53 % on the previous year.

Private Customers

Hypo Landesbank Vorarlberg is committed to ensuring a personal relationship with its customers. Accordingly, Hypo Landesbank Vorarlberg's private customer business in particular is characterised by the high quality of its consulting-intensive services such as residential construction financing and sophisticated investments.

Historically low interest rates and attractive financing solutions meant that demand for loans at Hypo Landesbank Vorarlberg remained extremely high in the first quarter of 2016. The lending volume per customer has also increased as a result of rising property prices, among other things. In future, Hypo Landesbank Vorarlberg will continue to engage in judicious lending and act with due caution on the market. The Bank responds to the specific financing needs of its customers with individual solutions such as the "Hypo-Lebenswert-Kredit", the "Hypo-Lebenszeit-Kredit" and the "Hypo-Kredit Zinslimit". Energy-saving investments are supported with special forms of loans such as the "Hypo-Klimakredit".

In the investment business, there is a certain sense of apprehension among customers. With no trend visible on the stock exchanges, many customers are preferring to park their money until purchase prices become more favourable. Conservative products such as savings accounts, capital savings accounts and savings and loan contracts remain popular and can be found in almost every customer portfolio. Despite intense competition between banks and low interest rates, Hypo Landesbank Vorarlberg achieved positive results in the Private Customers segment in the first quarter of 2016. Net interest income increased to TEUR 8,921 as at 31 March 2016 (2015: TEUR 8,205), while net fee and commission income was down slightly on the previous year at TEUR 4,399 (2015: TEUR 4,692). Overall, the Private Customers segment generated earnings before taxes at TEUR 4,399 (2015: TEUR 4,692).

Private Banking and Asset Management

Private Banking is another important pillar of Hypo Landesbank Vorarlberg. The Bank offers its customers professional and long-term partnership-based customer support and the development of inhouse asset management strategies. All in all, assets under management amounted to TEUR 876,350 as at 31 March 2016, while the number of mandates managed was 3,139.

In response to the high level of demand for individual optimisation of customer portfolios, the Bank's Asset Management division has developed a tool for optimising asset allocation. Based on customer requirements and market expectations, this tool calculates efficient portfolio combinations for customers that have the lowest level of risk for a given return. There is strong demand for this service among both private investors and large-scale investors.

Based on these strong foundations, the Bank intends to continue expanding the top segment in its investment business (Wealth Management), particularly in the Vienna region and in Vorarlberg.

International performance standards in Asset Management

The auditing company PricewaterhouseCoopers Zürich reviews the compliance of our asset management with the Global Investment Performance Standards (GIPS)® on a regular basis. It most recently successfully examined and audited the Bank's asset management with regard to its compliance with these standards as at 31 December 2014 in March 2015. Since 2005, Hypo Landesbank Vorarlberg has been the first and is still the only Austrian bank whose asset management is certified according to these internationally-recognised standards.

Financial Markets/Treasury

The first quarter of 2016 was characterised by surprises on the financial markets. Concerns about the global economy led to considerable share price volatility on the stock markets. Despite the turnaround in US interest rate policy in December, falling sovereign bond yields were recorded in the US as well as Germany and the euro zone. The US dollar experienced its biggest quarterly loss for several years, while the pound sterling was impacted by fears of a "Brexit". Having broken through the USD 30 barrier in mid-January, oil prices recovered over the course of the quarter.

The ECB's measures concerning the new TLTROS (targeted longer-term refinancing operations) will have a significant influence on Hypo Landesbank Vorarlberg's future refinancing strategy. The impact and potential adjustments to the strategy are currently being examined. A net volume of approximately TEUR 86,900 was invested in bonds by ALM/Investment in the first quarter of 2016. The weighted remaining term of these new investments is 6.8 years. The total volume of nostro bonds as at 31 March 2016 amounted to TEUR 2,658,000.

Since the start of the year, Hypo Landesbank Vorarlberg has carried out ten new issues with a total volume of around TEUR 385,000. This related to two private placements with a total volume of TEUR 66,000, two promissory note loans with a total volume of TEUR 5,000, four retail issues with a total volume of EUR 14,000 and two retained covered bonds that were issued as security for the central bank refinancing and for which there was no flow of liquidity.

The Bank's readily accessible short-term liquidity remained at a high level, only declining by around TEUR 50,000 in the first quarter of 2016 to around TEUR 350,000 at the end of the quarter. A high level of liquidity is desirable in light of the significant maturities in 2017, but negative interest rates mean this involves substantial costs. There was a muted start to the year in the area of foreign exchange and interest rate derivatives trading, with income in the first quarter down on the previous quarters.

Customer securities sales amounted to around TEUR 207,500 in the first quarter of 2016. Bond investments continue to be of limited interest on account of the sustained low level of yields. Investors are increasingly focusing on shares, certificates and warrants, although sales of these instruments were also lower than in the same quarter of the previous year.

The fund volume under management declined slightly in the first quarter of 2016. One new public fund was launched, while an existing customer placed additional special fund mandates that will be transferred at the end of the second quarter.

In light of the comparatively low level of issuing activity on the market for European corporate bonds, Hypo Landesbank Vorarlberg participated in the issue of a retail bond by an Austrian issuer as co-lead manager. It also acted as co-lead manager for the issue of a covered bond with an issue volume of TEUR 750,000 in the first guarter.

The Financial Markets business segment developed positively in the first three months of 2016, generating operating earnings before taxes of TEUR 1,104. Due to measurement effects, earnings before taxes for the first quarter were negative at TEUR-5,427. Further development will largely depend on events on the financial markets.

Leasing and Real Estate

In addition to the Bank's core business segments, the "Corporate Centre" item includes the property and leasing business, insurance services and strategic investments. The Corporate Centre generated earnings before taxes of TEUR 999 as at 31 March 2016.

Hypo Landesbank Vorarlberg's entire Austrian and Swiss leasing and real estate business is bundled in Hypo Immobilien & Leasing GmbH.

The company's range of real estate services extends from real estate brokerage through property appraisal, construction management and property management to facility management. It offers optimal financing solutions involving vehicle, movables and real estate leasing for private customers and SMEs. In the area of leasing, sales activities via bank employees in Eastern Austria was supplemented by the launch of direct sales throughout Austria.

Hypo Immobilien & Leasing GmbH has its headquarters at the Hypo Office in Dornbirn and additional locations in Bregenz, Bludenz, Feldkirch and Vienna. The area of property appraisal is currently being expanded further, particularly in Vienna. In late 2015, the Vienna team of Hypo Immobilien & Leasing GmbH moved to the new location in the Zacherlhaus together with the Bank. In the meantime, a dedicated real estate broker has commenced activities in Vienna and will act as a bridge to Vorarlberg and the branches in Graz and Wels.

The subsidiary in Bolzano, Hypo Vorarlberg Leasing AG, has additional branches in Como and Treviso. This company develops leasing solutions in the real estate, renewable energy and municipality sectors. It offers its products and services on the northern Italian market.

OUTLOOK

With its weak performance, Austrian gross domestic product was below 1.0 % for the fourth year in a row in 2015. Despite the low underlying momentum of the economy, WIFO is anticipating increased consumption and hence much stronger economic growth in the years to come. One factor is likely to be the higher spending for the care of approved asylum seekers, which will result in an increase in private and public consumption. The tax reform enacted in 2016 is unburdening the incomes of private households and having a positive effect on consumer spending. The external economic environment is also expected to pick up momentum again in the years to come. All in all, WIFO is anticipating year-on-year GDP growth of 1.7 % in 2016.

Focus areas for 2016

The banking industry will be faced with another batch of challenges in 2016. New regulations require it to build up additional equity and secure a cost-optimal liquidity supply, while costs are rising continuously. This is exacerbated by low interest rates and constant new legal and technological challenges for banks. For example, in connection with the banking package on tax reform on 7 July 2015, the Austrian National Council passed an amendment to banking secrecy (Section 38 BWG) that entails new regulations. Among other things, a central account register will be established at the Austrian Ministry of Finance (BMF) in 2016. In addition, a reporting obligation for inflows and outflows of capital and the introduction of a common reporting standard were approved.

As the leading corporate bank in Vorarlberg, the Bank will continue to supply its business customers with financing. However, the Managing Board expects to see low demand for credit once again in 2016. Slight upturns are expected in the markets outside Vorarlberg, i.e. Vienna, Graz, Wels and St. Gallen (CH) in particular. Increased use of services related to payment transactions and documentary business is anticipated, while investment business with entrepreneurs is to be expanded. Due to the solid economic situation of companies in its market areas, the Bank is again anticipating below-average risk costs.

In the Private Customers segment, Hypo Landesbank Vorarlberg is distinguished primarily by consulting-intensive services and offers individual solutions in residential construction financing and for securities transactions including asset management. Because the low interest rates are expected to persist for a long time, the Bank is again anticipating high demand for investments in housing in 2016, although a slight decline is expected.

In its investment business, the Bank's primary objective is to conserve its customers' wealth in real terms. In private banking and asset management, Hypo Landesbank Vorarlberg has developed an excellent reputation for itself in recent years. The Wealth Management segment is being expanded further on this basis. The product range is being enhanced with new asset management strategies adapted to the currently challenging market conditions.

Digitalisation and changed customer behaviour necessitate new products, but also new business models. Hypo Landesbank Vorarlberg's aim is to connect existing branches with the digital world in a way that enables customers to benefit from optimum interplay between technology and people. The Managing Board is confident that personal consulting will remain indispensable in future, e.g. for large investments or comprehensive assessments. Despite this, Hypo Landesbank Vorarlberg's online offering will be considerably expanded in order to enable a whole spectrum of new online functions. The online savings platform hypodirekt.at is particularly valued by customers outside the branch catchment areas of the Bank and will be further expanded.

Expected earnings development in 2016

Despite several elements of political and economic uncertainty, development in the first quarter of 2016 was satisfactory. Hypo Landesbank Vorarlberg continues to pursue cautious risk and accounting policies and will make corresponding additions to its loan loss provisions. The costs for risk provisioning could increase compared with 2015.

Although interest-related business remains a stable pillar of the Bank's earnings development, it is expected to decline year-on-year. The Managing Board is also anticipating a lower level of net fee and commission income.

Operating expenses will rise moderately in 2016 and staff costs are also expected to increase slightly, while a reduction in IT costs is planned. Due to the deposit protection and single resolution fund, costs will be much higher for Hypo Landesbank Vorarlberg. This will inevitably result in banking services becoming more expensive, particularly in credit business. Comprehensive investments will also be made in the further expansion of the online sales channel.

Performance in the first few months of 2016 was satisfactory. The Managing Board is confident of achieving the anticipated earnings, although the operating result for 2016 will be lower than in the previous years due to falling income and higher costs. The Managing Board of Hypo Landesbank Vorarlberg already recognised provisions for all existing receivables from HETA – including the liquidity expected to be made available for Pfandbriefbank – in the results for 2014 and 2015. As things stand, this means that no further provisions are expected. The known economic and domestic political events require increased vigilance.

DISCLAIMER: The centralised portfolio management of Vorarlberger Landesund Hypothekenbank Aktiengesellschaft having registered offices in Bregenz qualifies as a firm within the meaning of the Global Investment Performance Standards (GIPS®). The firm comprises all asset management mandates of private and institutional customers as well as public funds that are managed in the context of the bank's centralised investment process. It does not include decentralised organisational units and other units of the group that operate independently. The firm is in compliance with the GIPS®. For a list of all composites along with a detailed description, please contact Vorarlberger Landes- und Hypothekenbank Aktiengesellschaft at: +43 (0)50 414-1281 or e-mail us at gips@hypovbg.at.

CONSOLIDATED FINANCIAL STATEMENTS IN ACCORDANCE WITH IFRS AS AT 31 MARCH 2016 I. STATEMENT OF COMPREHENSIVE INCOME FOR THE PERIOD OF 1 JANUARY TO 31 MARCH 2016

Income statement

in '000 EUR	(Notes)	01.01	01.01	Change	Change
		31.03.2016	31.03.2015	in '000 EUR	in %
Interest and similar income		65,125	68,890	-3,765	-5.5
Interest and similar expenses		-23,144	-24,798	1,654	-6.7
Net interest income	(2)	41,981	44,092	-2,111	-4.8
Loan loss provisions		5,049	-11,872	16,921	_
Net interest income after loan loss provisions		47,030	32,220	14,810	46.0
Fee and commission income		9,270	9,905	-635	-6.4
Fee and commission expenses		-708	-1,060	352	-33.2
Net fee and commission income	(3)	8,562	8,845	-283	-3.2
Net result on hedge accounting	(4)	3,014	1,065	1,949	>100.0
Net trading result	(5)	-452	243	-695	_
Net result from other financial instruments		438	1,053	-615	-58.4
Administrative expenses	(6)	-25,111	-24,248	-863	3.6
Other income		3,801	4,445	-644	-14.5
Other expenses*		-15,415	-8,827	-6,588	74.6
Result from equity consolidation		1,691	739	952	>100.0
Operating result before change in own credit risk		23,558	15,535	8,023	51.6
Result from change in own credit risk		-6,531	86,560	-93,091	_
Earnings before taxes		17,027	102,095	-85,068	-83.3
Taxes on income		-3,241	-24,443	21,202	-86.7
Earnings after taxes		13,786	77,652	-63,866	-82.2
Net income from discontinued operations		0	0	0	0
Consolidated net income		13,786	77,652	-63,866	-82.2
Of which attributable to:					
Parent company shareholders		13,783	77,648	-63,865	-82.2
Non-controlling interests		3	4	-1	-25.0

^{*} In accordance with IFRIC 21, the payment obligation for the annual contribution to the resolution fund and the deposit protection fund is incurred on 1 January. The provisions are fully recognised in other expenses.

Statement of comprehensive income

in '000 EUR	01.01	01.01	Change	Change
	31.03.2016	31.03.2015	in '000 EUR	in %
Consolidated net income	13,786	77,652	-63,866	-82.2
Items which can be reclassified to consolidated net income				
Changes to foreign currency translation reserve	9	-82	91	_
Changes to AFS revaluation reserve	-1,769	176	-1,945	_
of which changes in measurement	-2,201	299	-2,500	_
of which changes in holdings	-157	-64	-93	>100.0
of which income tax effects	589	-59	648	_
Total items which can be reclassified to consolidated net income	-1,760	94	-1,854	_
Items which cannot be reclassified to consolidated net income				
Changes to IAS 19 revaluation reserve	0	0	0	0.0
of which changes in measurement	0	0	0	0.0
of which income tax effects	0	0	0	0.0
Total items which cannot be reclassified to consolidated net income	0	0	0	0.0
Other income after taxes	-1,760	94	-1,854	-
Total comprehensive income	12,026	77,746	-65,720	-84.5
Of which attributable to:				
Parent company shareholders	12,023	77,741	-65,718	-84.5
Non-controlling interests	3	5	-2	-40.0

II. BALANCE SHEET DATED 31 MARCH 2016

Assets

in '000 EUR	(Notes)	31.03.2016	31.12.2015	Change	Change
				in '000 EUR	in %
Cash and balances with central banks		739,228	712,491	26,737	3.8
Loans and advances to banks		582,781	650,129	-67,348	-10.4
Loans and advances to customers		9,177,407	9,061,358	116,049	1.3
Positive market values of hedges	(7)	121,967	76,370	45,597	59.7
Trading assets and derivatives	(8)	400,881	461,641	-60,760	-13.2
Financial assets – at fair value	(9)	897,395	938,014	-40,619	-4.3
Financial assets – available for sale	(10)	742,690	745,426	-2,736	-0.4
Financial assets – held to maturity	(11)	959,829	987,685	-27,856	-2.8
Shares in companies valued at equity		34,383	34,554	-171	-0.5
Investment property		44,099	43,518	581	1.3
Intangible assets		984	836	148	17.7
Property, plant and equipment		75,114	76,155	-1,041	-1.4
Tax assets		3,140	3,586	-446	-12.4
Deferred tax assets		10,328	10,348	-20	-0.2
Non-current assets available for sale		12,223	12,223	0	0.0
Other assets		113,239	88,077	25,162	28.6
Total Assets		13,915,688	13,902,411	13,277	0.1

Liabilities and shareholders' equity

in '000 EUR	(Notes)	31.03.2016	31.12.2015	Change	Change
				in '000 EUR	in %
Amounts owed to banks		917,503	1,144,487	-226,984	-19.8
Amounts owed to customers		5,503,334	4,995,818	507,516	10.2
Liabilities evidenced by certificates	(12)	2,460,613	2,402,602	58,011	2.4
Negative market values of hedges	(7, 13)	166,886	160,947	5,939	3.7
Trading liabilities and derivatives	(8, 14)	254,868	239,627	15,241	6.4
Financial liabilities – at fair value	(15)	3,055,929	3,464,357	-408,428	-11.8
Provisions		64,966	61,289	3,677	6.0
Tax liabilities		16,358	14,359	1,999	13.9
Deferred tax liabilities		4,668	8,143	-3,475	-42.7
Other liabilities		107,010	64,739	42,271	65.3
Supplementary capital		382,608	376,902	5,706	1.5
Shareholders' equity		980,945	969,141	11,804	1.2
Of which attributable to:					
Parent company shareholders		980,894	969,093	11,801	1.2
Non-controlling interests		51	48	3	6.3
Total Liabilities and shareholder's equity		13,915,688	13,902,411	13,277	0.1

III. STATEMENT OF CHANGES IN SHAREHOLDERS' EQUITY

in '000 EUR	Subscri- bed capital	Capital reserve	Retained earnings and other reserves	Revalua- tion reserve (available for sale)	Reserves from currency transla- tion	Total parent company share- holders	Non- control- ling inte- rests	Total Share- holders' equity
Balance 1 January 2015	165,453	48,874	658,849	13,627	-6	886,797	59	886,856
Consolidated net income	0	0	77,648	0	0	77,648	4	77,652
Other income	0	0	- 75	167	1	93	1	94
Comprehensive income								
2015	0	0	77,573	167	1	77,741	5	77,746
Other changes	0	0	-1	0	0	-1	0	-1
Dividends	0	0	-236	0	0	-236	0	-236
Distributions to third								
parties	0	0	-100	0	0	-100	0	-100
Balance								
31 March 2015	165,453	48,874	736,085	13,794	-5	964,201	64	964,265
Balance 1 January 2016	165,453	48,874	747,607	7,160	-1	969,093	48	969,141
Consolidated net income	0	0	13,783	0	0	13,783	3	13,786
Oher income	0	0	4	-1,764	0	-1,760	0	-1,760
Comprehensive income				·		·		· · · · · · · · · · · · · · · · · · ·
2016	0	0	13,787	-1,764	0	12,023	3	12,026
Dividends	0	0	-222	0	0	-222	0	-222
Balance 31 March								
2016	165,453	48,874	761,172	5,396	-1	980,894	51	980,945

In accordance with Austrian banking regulations, the Company's share capital and issued participation capital are shown as subscribed capital.

IV. CONDENSED CASH FLOW STATEMENT

Reconciliation to cash and balances with central banks

in '000 EUR	01.01	01.01
	31.03.2016	31.03.2015
Cash and balances with		
central banks as at 1 January	712,491	470,699
Cash flows from operating		
activities	-43,626	-215,346
Cash flows from investing		
activities	70,924	15,864
Cash flows from financing		
activities	-561	646
Cash and balances with		
central banks as at		
31 March	739,228	271,863

V. NOTES

A. ACCOUNTING POLICIES

(1) GENERAL INFORMATION

The same accounting standards observed in preparing the consolidated annual financial statements dated 31 December 2015 were applied to the consolidated interim financial statements. There have been no changes in measurement principles applied with respect to the 31 December 2015 statements.

The Banking Group's quarterly report has not been audited or reviewed by an auditor.

All amounts are stated in thousand Euro (TEUR or '000 EUR) unless specified otherwise. The tables below may contain rounding differences.

B. NOTES TO THE STATEMENT OF COMPREHENSIVE INCOME

(2) NET INTEREST INCOME

in '000 EUR	01.01	01.01
	31.03.2016	31.03.2015
Income from cash and balances		
with central banks	-269	4
Income from loans and advances		
to banks	1,549	3,169
Income from loans and advances		
to customers	37,799	43,135
Income from leasing business	5,809	6,478
Income from hedging instruments	5,700	3,828
Income from derivatives, other	3,450	821
Income from debt securities	10,686	11,046
Income from shares	319	376
Income from investments in		
associated companies	0	33
Income from investments, other	82	0
Interest and similar income	65,125	68,890
Expenses from amounts owed to		
banks	-716	-850
Expenses from amounts owed to		
customers	-8,148	-6,945
Expenses from liabilities evidenced		
by certificates	-6,871	-6,337
Expenses from hedging		
instruments	-9,097	-8,362
Expenses from derivatives, other	-153	-317
Expenses from liabilities		
designated AFV	3,730	-557
Expenses from supplementary		
capital	-1,889	-1,430
Interest and similar expenses	-23,144	-24,798
Net interest income	41,981	44,092

(3) NET FEE AND COMMISSION INCOME

in '000 EUR	01.01	01.01
	31.03.2016	31.03.2015
Lending and leasing business	1,134	932
Securities business	3,916	4,280
Giro and payment transactions	2,935	3,299
Other service business	1,285	1,394
Fee and commission income	9,270	9,905

in '000 EUR	01.01	01.01
	31.03.2016	31.03.2015
Lending and leasing business		
Ectivities and leasing pasiness	-123	-221
Securities business	-314	-401
Giro and payment transactions	-257	-425
Other service business	-14	-13
Fee and commission expenses	-708	-1,060

(4) NET RESULT ON HEDGE ACCOUNTING

in '000 EUR	01.01	01.01
	31.03.2016	31.03.2015
Adjustment to loans and advances		
to banks	5,947	3,640
Adjustment to loans and advances		
to customers	13,706	3,052
Adjustment to financial		
instruments available for sale	5,503	3,831
Adjustment to liabilities to banks	-267	-113
Adjustment to liabilities to		
customers	-12,907	-6,646
Adjustment to securitised liabilities	-36,093	-21,022
Adjustment to supplementary		
capital	-4,156	-1,158
Net result from adjustment to		
underlying transactions from		
hedging	-28,267	-18,416
Measurement of hedging		
instruments for loans and		
advances to banks	-5,038	-2,941
Measurement of hedging		
instruments for loans and		
advances to customers	-14,222	-3,230
Measurement of hedging		
instruments for available for sale		
financial instruments	-5,566	-3,560
Measurement of hedging instru-		
ments for liabilities to banks	275	117
Measurement of hedging instru-		
ments for liabilities to customers	13,902	7,287
Measurement of hedging instru-		
ments for securitised liabilities	37,257	20,475
Measurement of hedging		
instruments for supplementary		
capital	4,673	1,333
Net result of the measurement		
of hedging instruments	31,281	19,481
Net result on hedge		.
accounting	3,014	1,065

(5) NET TRADING RESULT

in '000 EUR	01.01	01.01
	31.03.2016	31.03.2015
Trading results	3,060	5,933
Result from the valuation of		
financial instruments – HFT	-33	2
Result from the valuation of		
derivatives	-2,295	-6,373
Result from the valuation of		
financial instruments – AFV*	-1,184	681
Net trading result	-452	243

^{*} Not including change in own credit risk

(6) ADMINISTRATIVE EXPENSES

Group administrative expenses consist of staff costs, material expenses and impairment on property, plant and equipment and intangible assets.

in '000 EUR	01.01	01.01
	31.03.2016	31.03.2015
Staff costs	-15,322	-14,607
Material expenses	-8,281	-8,281
Depreciation/amortisation of		
property, plant and equipment and		
intangible assets	-1,508	-1,360
Administrative expenses	-25,111	-24,248

Of which staff costs

in '000 EUR	01.01	01.01
	31.03.2016	31.03.2015
Wages and salaries	-11,449	-11,044
Statutory social security		
contributions	-2,952	-2,880
Voluntary social benefits	-352	-228
Expenses for retirement benefits	-577	-490
Social capital	8	35
Staff costs	-15,322	-14,607

C. NOTES TO THE BALANCE SHEET

(7) POSITIVE MARKET VALUES OF HEDGES

Breakdown by type of hedge

in '000 EUR	31.03.2016	31.12.2015
Positive market values of		
fair value hedges	104,128	63,451
Deferred interest on		
derivative hedges	17,839	12,919
Positive market values of		
hedges	121,967	76,370

Nominal values of fair value hedges – breakdown by type of business

in '000 EUR	31.03.2016	31.12.2015
Interest rate swaps	3,541,221	3,156,938
Cross currency swaps	193,494	186,797
Interest rate derivatives	3,734,715	3,343,735
Derivatives	3,734,715	3,343,735

Positive market values of fair value hedges – breakdown by type of business

in '000 EUR	31.03.2016	31.12.2015
Interest rate swaps	102,273	61,800
Cross currency swaps	1,854	1,651
Interest rate derivatives	104,127	63,451
Derivatives	104,127	63,451

The Group did not enter into any cash flow hedge positions in the reporting year or the previous year.

(8) TRADING ASSETS AND DERIVATIVES

Trading assets and derivatives – breakdown by type of business

in '000 EUR	31.03.2016	31.12.2015
Investment certificates	670	675
Positive market values of derivative		
financial instruments	361,070	413,945
Deferred interest	39,141	47,021
Trading assets and derivatives	400,881	461,641

Nominal values from derivatives – breakdown by type of business

in '000 EUR	31.03.2016	31.12.2015
Interest rate swaps	4,350,125	4,917,355
Cross currency swaps	1,208,532	1,348,834
Interest rate options	351,903	380,999
Interest rate derivatives	5,910,560	6,647,188
FX forward transactions	256,625	361,003
FX swaps	193,466	182,800
Currency derivatives	450,091	543,803
Credit-Default-Swaps	15,000	15,000
Credit derivatives	15,000	15,000
Derivatives	6,375,651	7,205,991

Positive market values from derivatives – breakdown by type of business

in '000 EUR	31.03.2016	31.12.2015
Interest rate swaps	308,328	290,249
Cross currency swaps	43,467	114,036
Interest rate options	2,918	2,723
Interest rate derivatives	354,713	407,008
FX forward transactions	5,808	6,410
FX swaps	549	527
Currency derivatives	6,357	6,937
Derivatives	361,070	413,945

(9) FINANCIAL ASSETS DESIGNATED AT FAIR VALUE (AFV)

Financial assets designated at fair value – breakdown by type of business

in '000 EUR	31.03.2016	31.12.2015
Debt securities of public issuers	207,916	223,960
Debt securities of other issuers	187,093	202,507
Investment certificates	2,996	0
Other equity interests	5,155	5,191
Loans and advances to customers	490,186	499,156
Deferred interest	4,049	7,200
Financial assets – at fair value	897,395	938,014

(10) FINANCIAL ASSETS AVAILABLE FOR SALE (AFS)

Financial assets available for sale – breakdown by type of business

in '000 EUR	31.03.2016	31.12.2015
Debt securities of public issuers	330,823	314,629
Debt securities of other issuers	368,250	383,679
Shares	110	110
Investment certificates	5,975	5,921
Other equity interests	17,676	17,764
Deferred interest	8,974	12,506
Other equity investments	10,854	10,789
Other investments in affiliated		
companies	28	28
Financial assets –		
available for sale	742,690	745,426

(11) FINANCIAL ASSETS HELD TO MATURITY (HTM)

Financial assets held to maturity – breakdown by type of business

in '000 EUR	31.03.2016	31.12.2015
Debt securities of public issuers	274,517	301,780
Debt securities of other issuers	660,733	658,237
Supplementary capital of other	9,995	9,994
issuers		
Deferred interest	14,584	17,674
Financial assets –	959,829	987,685
held to maturity		

(12) LIABILITIES EVIDENCED BY CERTIFICATES (LAC)

Liabilities evidenced by certificates – breakdown by type of business

in '000 EUR	31.03.2016	31.12.2015
Mortgage bonds	1,133,066	1,106,919
Municipal bonds	43,481	40,702
Medium-term fixed-rate notes	1,953	2,017
Bonds	1,010,693	927,219
Housing construction bonds	61,238	68,133
Bonds issued by Pfandbriefbank	192,445	241,236
Deferred interest	17,737	16,376
Liabilities evidenced		
by certificates	2,460,613	2,402,602

(13) NEGATIVE MARKET VALUES OF HEDGES

Breakdown by type of hedge

in '000 EUR	31.03.2016	31.12.2015
Negative market values of fair		
value hedges	150,582	145,975
Deferred interest on derivative		
hedging instruments	16,304	14,972
Negative market values of		
hedges	166,886	160,947

Negative market values of fair value hedges – breakdown by type of business

in '000 EUR	31.03.2016	31.12.2015
Interest rate swaps	112,131	111,010
Cross currency swaps	38,451	34,965
Interest rate derivatives	150,582	145,975
Derivatives	150,582	145,975

The nominal values of the hedging instruments are shown in Note (7). The Group did not enter into any cash flow hedge positions in the reporting year or the previous year.

(14) TRADING LIABILITIES AND DERIVATIVES

Trading liabilities and derivatives – breakdown by type of business

in '000 EUR	31.03.2016	31.12.2015
Negative market values of		
derivative financial instruments	249,871	233,709
Deferred interest	4,997	5,918
Trading liabilities and		
derivatives	254,868	239,627

Negative market values from derivatives – breakdown by type of business

in '000 EUR	31.03.2016	31.12.2015
Interest rate swaps	159,122	142,854
Cross currency swaps	81,224	82,230
Interest rate options	2,324	2,088
Interest rate derivatives	242,670	227,172
FX forward transactions	5,387	5,971
FX swaps	1,682	355
FX options	0	0
Currency derivatives	7,069	6,326
Credit default swaps	132	211
Credit derivatives	132	211
Derivatives	249,871	233,709

The nominal values of the derivative financial instruments are shown in Note (8).

(15) FINANCIAL LIABILITIES – DESIGNATED AT FAIR VALUE (LAFV)

Financial liabilities – designated at fair value – breakdown by type of business

in '000 EUR	31.03.2016	31.12.2015
Amounts owed to banks at fair		
value	152,750	151,660
Amounts owed to customers at		
fair value	559,517	549,339
Mortgage bonds at fair value	27,066	26,314
Municipal bonds at fair value	752,096	744,635
Bonds at fair value	1,266,983	1,685,788
Housing construction bonds at		
fair value	174,880	162,229
Bonds issued by Pfandbriefbank		
at fair value	40,459	44,038
Supplementary capital at fair value	56,098	56,025
Deferred interest	26,080	44,329
Financial liabilities at fair value	3,055,929	3,464,357

D. FURTHER IFRS INFORMATION

(16) CONTINGENT LIABILITIES AND CREDIT RISKS

Contingent liabilities

in '000 EUR	31.03.2016	31.12.2015
Liabilities from financial guarantees	370,530	319,397
Other contingent liabilities	31,792	36,456
Contingent liabilities	402,322	355,853

Credit risks per section 51 (14) Austrian Banking Act (BWG)

in '000 EUR	31.03.2016	31.12.2015
Credit commitments and unutilised		
credit lines	2,092,797	1,790,742
Credit risks	2,092,797	1,790,742

(17) HUMAN RESOURCES

	01.01	01.01
	31.03.2016	31.03.2015
Full-time salaried staff	628	646
Part-time salaried staff	85	79
Apprentices	6	9
Full-time other employees	2	2
Average number of employees	721	736

(18) DISCLOSURES ON FAIR VALUE

Fair value hierarchy for financial instruments recognised at fair value

in '000 EUR				
31.12.2015	Level 1	Level 2	Level 3	Total
Derivative hedging instruments	0	76,009	361	76,370
Trading assets and derivatives	675	389,585	71,381	461,641
Financial assets – at fair value	107,461	464,507	366,046	938,014
Financial assets – available for sale	704,771	0	40,655	745,426
Total assets	812,907	930,101	478,443	2,221,451
Reclassification of assets from levels 2 and 3 to level 1	5,047	-5,047	0	0
Reclassification of assets from levels 1 and 3 to level 2	-10,223	66,206	-55,983	0
Derivative hedging instruments	0	151,281	9,666	160,947
Trading liabilities and derivatives	0	231,614	8,013	239,627
Financial liabilities – at fair value	1,372,596	310,603	1,781,158	3,464,357
Total liabilities	1,372,596	693,498	1,798,837	3,864,931
Reclassification of assets from levels 2 and 3 to level 1	0	0	0	0
Reclassification of assets from levels 1 and 3 to level 2	0	0	0	0

: 1000 FUD				
in '000 EUR				
31.03.2016	Level 1	Level 2	Level 3	Total
Derivative hedging instruments	0	121,438	529	121,967
Trading assets and derivatives	661	323,779	76,441	400,881
Financial assets – at fair value	108,508	464,991	323,896	897,395
Financial assets – available for sale	691,236	0	51,454	742,690
Total assets	800,405	910,208	452,320	2,162,933
Reclassification of assets from levels 2 and 3 to level 1	10,226	-10,226	0	0
Reclassification of assets from levels 1 and 3 to level 2	0	30,271	-30,271	0
Derivative hedging instruments	0	154,050	12,836	166,886
Trading liabilities and derivatives	0	247,746	7,122	254,868
Financial liabilities – at fair value	578,620	694,309	1,783,000	3,055,929
Total liabilities	578,620	1,096,105	1,802,958	3,477,683
Reclassification of liabilities from levels 2 and 3 to level 1	0	0	0	0
Reclassification of liabilities from levels 1 and 3 to level 2	-376,782	376,782	0	0

Fair value hierarchy for financial assets – breakdown by class

in '000 EUR			-	
31.12.2015	Level 1	Level 2	Level 3	Total
Interest rate swaps	0	75,127	79	75,206
Cross currency swaps	0	882	282	1,164
Derivative hedging instruments	0	76,009	361	76,370
Interest rate swaps	0	264,817	65,746	330,563
Cross currency swaps	0	120,695	0	120,695
Interest rate options	0	1,333	1,438	2,771
Foreign exchange forwards	0	2,740	4,197	6,937
Investment funds	675	0	0	675
Trading assets and derivatives	675	389,585	71,381	461,641
Bonds	107,461	277,439	45,046	429,946
Other	0	0	5,415	5,415
Loans and credit	0	187,068	315,585	502,653
Financial assets - at fair value	107,461	464,507	366,046	938,014
Bonds	701,680	0	9,132	710,812
Investment funds	3,091	0	2,830	5,921
Shares	0	0	110	110
Other	0	0	28,583	28,583
Financial assets – available for sale	704,771	0	40,655	745,426

in '000 EUR				
31.03.2016	Level 1	Level 2	Level 3	Total
Interest rate swaps	0	116,363	514	116,877
Cross currency swaps	0	4,318	15	4,333
Derivative hedging instruments	0	121,438	529	121,967
Interest rate swaps	0	155,713	63,598	219,311
Cross Currency swaps	0	11,790	961	12,751
Interest rate options	0	1,374	2,304	3,678
Foreign exchange forwards	0	154,902	9,570	164,472
Investment funds	661	0	8	669
Trading assets and derivatives	661	323,779	76,441	400,881
Bonds	105,513	275,198	16,819	397,530
Investment funds	2,995	0	0	2,995
Other	0	0	5,205	5,205
Loans and credits	0	189,793	301,872	491,665
Financial assets – at fair value	108,508	464,991	323,896	897,395
Bonds	688,091	0	19,955	708,046
Investment funds	3,145	0	2,830	5,975
Shares	0	0	110	110
Other	0	0	28,559	28,559
Financial Assets – available for sale	691,236	0	51,454	742,690

Fair value hierarchy for financial liabilities – breakdown by class

in '000 EUR				
31.12.2015	Level 1	Level 2	Level 3	Total
Interest rate swaps	0	123,599	241	123,840
Cross currency swaps	0	27,682	9.425	37,107
Derivative hedging instruments	0	151,281	9,666	160,947
Interest rate swaps	0	146,360	3,105	149,465
Cross currency swaps	0	79,267	2,230	81,497
Interest rate options	0	1,876	248	2,124
Foreign exchange forwards	0	4,111	2,215	6,326
Other derivatives	0	0	215	215
Trading liabilities and derivatives	0	231,614	8,013	239,627
Deposits	0	0	707,561	707,561
Bonds	1,372,596	289,951	1,037,792	2,700,339
Supplementary capital	0	20,652	35,805	56,457
Financial liabilities – at fair value	1,372,596	310,603	1,781,158	3,464,357

in '000 EUR				
31.03.2016	Level 1	Level 2	Level 3	Total
Interest rate swaps	0	145,165	12,704	157,869
Cross currency swaps	0	7,476	132	7,608
Other derivatives	0	1,409	0	1,409
Derivative hedging instruments	0	154,050	12,836	166,886
Interest rate swaps	0	130,923	3,117	134,040
Cross currency swaps	0	8,228	586	8,814
Interest rate options	0	2,839	259	3,098
Other derivatives	0	105,756	3,160	108,916
Trading liabilities and derivatives	0	247,746	7,122	254,868
Deposits	0	0	713,611	713,611
Bonds	578,620	673,568	1,033,169	2,285,357
Supplementary capital	0	20,741	36,220	56,961
Financial liabilities – at fair value	578,620	694,309	1,783,000	3,055,929

Development of financial instruments in Level 3

in '000 EUR	Opening	Purchases/	Sales/	Addition	Reclassifica-	Changes	Closing
2015	balance	issues	repay-	from Level 1	tion to Level	in fair	balance
			ments	and Level 2	1 and	value	
					Level 2		
Derivative hedging							
instruments	0	0	0	0	0	361	361
Trading assets and derivatives	100,195	0	0	0	-2,999	-25,815	71,381
Financial assets – at fair value	323,678	0	-4,994	125,119	-59,576	-18,181	366,046
Financial assets – available for							
sale	35,570	1,579	-3,708	7,001	0	213	40,655
Total assets	459,443	1,579	-8,702	132,120	-62,575	-43,422	478,443
Derivative hedging							
instruments	9,279	0	0	0	0	387	9,666
Trading liabilities and							
derivatives	3,662	0	0	785	0	3,566	8,013
Financial liabilities –							
at fair value	2,036,149	41,000	-273,342	0	0	-22,649	1,781,158
Total liabilities	2,049,090	41,000	-273,342	785	0	-18,696	1,798,837

in '000 EUR 2016	Opening balance	Purchases/ issues	Sales/ repay-	Addition from Level 1	Reclassifica- tion to Level	Changes in fair	Closing balance
			ments	and Level 2	1 and Level 2	value	
Derivative hedging							
instruments	361	0	0	0	0	168	529
Trading assets and derivatives	71,381	0	0	15	-1,777	6,822	76,441
Financial assets – at fair value	366,046	0	0	0	-28,448	-13,702	323,896
Financial assets – available for							
sale	40,655	64	0	10,993	0	-258	51,454
Total assets	478,443	64	0	11,008	-30,225	-6,970	452,320
Derivative hedging							
instruments	9,666	0	0	0	0	3,170	12,836
Trading liabilities and							
derivatives	8,013	0	0	0	0	-891	7,122
Financial liabilities –							
at fair value	1,781,158	0	-25,618	4,825	0	22,635	1,783,000
Total liabilities	1,798,837	0	-25,618	4,825	0	24,914	1,802,958

The changes in fair value given relate only to financial instruments which were still held in Level 3 at the end of the reporting period.

Disclosures regarding sensitivity of internal input factors

in '000 EUR		r value change measurement parameters	t with alternative measurement		
	31.03.2016	31.12.2015	31.03.2016	31.12.2015	
Derivatives	556	402	-810	-586	
Financial assets – at fair value	2,521	2,369	-2,741	-2,649	
of which securities	26	16	-29	-33	
of which loans and credits	2,495	2,353	-2,712	-2,616	
Financial assets – available for sale	492	391	-515	-410	
Financial liabilities – at fair value	-7,347	-7,608	7,352	7,608	
of which issues	-5,172	-5,278	5,172	5,278	
of which time deposits	-2,175	-2,330	2,180	2,330	
Total	-3.778	-4.446	3.286	3.963	

E. SEGMENT REPORTING

Reporting by business segment

	Corporate	Private	Financial	Corporate	Total
	Customers	Customers	Markets	Center	
2016	22,017	8,921	2,534	8,509	41,981
2015	21,138	8,205	6,182	8,567	44,092
2016	3,985	667	83	314	5,049
2015	-2,520	-888	-3,282	-5,182	-11,872
2016	3,066	4,399	397	700	8,562
2015	3,114	4,692	260	779	8,845
2016	0	0	3,014	0	3,014
2015	0	0	1,065	0	1,065
2016	486	399	-1,186	-151	-452
2015	477	406	-277	-363	243
2016	13	0	425	0	438
2015	0	0	822	231	1,053
2016	-8,696	-10,901	-2,300	-3,214	-25,111
2015	-8,447	-10,533	-2,127	-3,141	-24,248
2016	131	117	61	3,492	3,801
2015	194	93	-4	4,162	4,445
2016	-1,798	-1,351	-1,924	-10,342	-15,415
2015	-1,409	-643	-1,805	-4,970	-8,827
2016	0	0	0	1,691	1,691
2015	0	0	0	739	739
2016	19,204	2,251	1,104	999	23,558
2015	12,547	1,332	834	822	15,535
2016	0	0	-6,531	0	-6,531
2015	0	0	86,560	0	86,560
2016	19,204	2,251	-5,427	999	17,027
2015	12,547	1,332	87,394	822	102,095
2016	5.778.449	1.954.004	4.473.243	1.709.992	13,915,688
2015				<u> </u>	13,902,411
			7,555,092		13,915,688
	2,339,442		, ,	740,356	13,902,411
					12,934,743
2015	1,942,172	2,831,054	7,672,730	487,314	12,933,270
	2015 2016 2015	Customers 2016 22,017 2015 21,138 2016 3,985 2015 -2,520 2016 3,066 2015 3,114 2016 0 2015 0 2016 486 2015 477 2016 13 2015 0 2016 -8,696 2015 -8,447 2016 131 2015 194 2016 -1,798 2015 -1,409 2016 0 2015 0 2016 19,204 2015 0 2016 19,204 2015 0 2016 19,204 2015 0 2016 19,204 2015 2,547 2016 5,778,449 2015 5,698,538 2016 2,448,498 2015	Customers Customers 2016 22,017 8,921 2015 21,138 8,205 2016 3,985 667 2015 -2,520 -888 2016 3,066 4,399 2015 3,114 4,692 2016 0 0 2015 0 0 2016 486 399 2015 477 406 2016 13 0 2015 0 0 2016 13 0 2015 0 0 2016 -8,696 -10,901 2015 -8,447 -10,533 2016 131 117 2015 194 93 2016 -1,798 -1,351 2015 0 0 2015 0 0 2015 0 0 2016 19,204 2,251 2015 0 <td>Customers Customers Markets 2016 22,017 8,921 2,534 2015 21,138 8,205 6,182 2016 3,985 667 83 2015 -2,520 -888 -3,282 2016 3,066 4,399 397 2015 3,114 4,692 260 2016 0 0 3,014 2015 0 0 1,065 2016 486 399 -1,186 2015 477 406 -277 2016 13 0 425 2015 0 0 822 2016 -8,696 -10,901 -2,300 2015 -8,447 -10,533 -2,127 2016 131 117 61 2015 194 93 -4 2016 -1,798 -1,351 -1,924 2015 0 0 0 2016</td> <td>Customers Customers Markets Center 2016 22,017 8,921 2,534 8,509 2015 21,138 8,205 6,182 8,567 2016 3,985 667 83 314 2015 -2,520 -888 -3,282 -5,182 2016 3,066 4,399 397 700 2015 3,114 4,692 260 779 2016 0 0 3,014 0 2015 0 0 1,065 0 2016 486 399 -1,186 -151 2015 477 406 -277 -363 2016 13 0 425 0 2015 0 0 822 231 2016 13 0 425 0 2015 0 0 822 231 2016 13 17,901 -2,300 -3,214 2</td>	Customers Customers Markets 2016 22,017 8,921 2,534 2015 21,138 8,205 6,182 2016 3,985 667 83 2015 -2,520 -888 -3,282 2016 3,066 4,399 397 2015 3,114 4,692 260 2016 0 0 3,014 2015 0 0 1,065 2016 486 399 -1,186 2015 477 406 -277 2016 13 0 425 2015 0 0 822 2016 -8,696 -10,901 -2,300 2015 -8,447 -10,533 -2,127 2016 131 117 61 2015 194 93 -4 2016 -1,798 -1,351 -1,924 2015 0 0 0 2016	Customers Customers Markets Center 2016 22,017 8,921 2,534 8,509 2015 21,138 8,205 6,182 8,567 2016 3,985 667 83 314 2015 -2,520 -888 -3,282 -5,182 2016 3,066 4,399 397 700 2015 3,114 4,692 260 779 2016 0 0 3,014 0 2015 0 0 1,065 0 2016 486 399 -1,186 -151 2015 477 406 -277 -363 2016 13 0 425 0 2015 0 0 822 231 2016 13 0 425 0 2015 0 0 822 231 2016 13 17,901 -2,300 -3,214 2

F. FINANCIAL RISKS AND RISK MANAGEMENT

The full disclosure on the organisational structure, risk management and the risk capital situation according to CRR are posted on the internet at www.hypovbg.at.

(19) OVERALL RISK MANAGEMENT

The Bank's operations involve the following risks:

- Credit risk: This includes the counterparty default risk, as well as the risk of deteriorating credit standing. Risks may also result from the use of credit risk mitigation methods.
- Market risks: The common characteristic of these risks is that they result from price changes in money and capital markets. Market price risks are categorised as interest rate, spread change, stock price, foreign currency or commodity risks.
- Liquidity risk: Liquidity risks can be broken down into maturity and retrieval risks, structural liquidity risk (rollover financing risk) and market liquidity risk. Maturity risk is an unplanned extension of maturities in the lending business. Retrieval risk is the risk that credit commitments are unexpectedly utilised or deposits withdrawn. As a result, a bank may no longer be able to fully meet its payment obligations. Structural liquidity risk arises from the possibility that the required roll-over financing may only be available at less favourable conditions, or not at all. Market liquidity risk is in evidence when positions can only be sold immediately by taking a loss.
- Operational risk: This includes the risk of direct or indirect losses caused by human error, process deficits, technological failure, or external influence. Operational risks also include legal risk.
- Shareholder risk: This covers items including private equity, mezzanine financing, subordinated financing and investments in funds with these components. This also includes subordinated banking securities.
- Real estate risk: This refers to the risk of fluctuations in the value of property owned by the Group. This especially includes properties which serve as collateral (including leased assets) and cannot be sold promptly to third parties as part of realisation ("foreclosed assets"). This does not include owner-occupied properties.
- Other risks: These include above all those types of risks for which only rudimentary or no quantification methods exist. Specifically, strategic, reputation, equity, performance and business risks may be classified as other risks.

The Bank manages these risks in order to limit the overall bank risk. The Managing Board is responsible for the risk management of Hypo Landesbank Vorarlberg. Accordingly, it approves the principles of risk control and the risk measurement procedures.

Additionally, it establishes the Bank's willingness to take risks and defines limits for all relevant types of risk based on the bank's risk-absorbing capacity.

The Bank reviews the effects of economic and market developments on the income statement and net assets on an ongoing basis.

The overall risk management of Hypo Landesbank Vorarlberg is based on a strict separation between Front Office and Back Office. The risk management functions of Hypo Landesbank Vorarlberg are bundled under the responsibility of the Managing Board member responsible for risk management. Risk controlling at Hypo Landesbank Vorarlberg is developed and implemented by group risk controlling. This unit measures the risks on a group level. The independent assessment and approval of credit applications is carried out by the credit management departments for corporate and private customers.

The Bank's risk situation and the Capital Adequacy Process are addressed by the Asset & Liability Management Committee (ALM). In this committee, the Managing Board decides on market risk measurement procedures, defines interfaces between Sales and Treasury with regard to the market interest rate method, and the level of market risk and liquidity limits. Group risk controlling, controlling, and treasury departments are also present at committee meetings.

The strategies, procedures and approaches adopted for the management of risks are documented in writing. The Bank maintains a risk management manual and a credit manual, which are available to all employees. These manuals are updated on a regular basis. Additionally, the Bank has outlined all relevant work processes in written procedures that are likewise available to all employees.

Non-performing loans correspond to the regulatory asset class of loans in arrears. In the first quarter, non-performing loans declined from TEUR 565,108 to TEUR 550,256.

Maturity transformation was expanded in 2015, but remains at a low level. The Bank's risk-bearing capacity was guaranteed at all times within the limits set by the Managing Board. No further significant repayments of the Bank's own bonds are scheduled for this year.

The value at risk (VaR) for market risk developed as follows compared with the previous year (NB: VaR could not be calculated in the first half of 2015 due to technical problems. The problems arose in connection with negative interest rates. In this period, market risk was controlled using other risk management tools such as gap analyses):

VaR (99 % / 10 days) interest rate risk (mean)

in '000 EUR	2016	2015
January	15,126	0
February	16,090	0
March	16,997	0

VaR (99 % / 10 days) currency risk (mean)

in '000 EUR	2016	2015
January	2,504	0
February	1,296	0
March	1,585	0

VaR (99 % / 10 days) equity position risk (mean)

in '000 EUR	2016	2015
January	606	0
February	622	0
March	627	0

VaR (99 % / 10 days) credit spread risk (mean)

in '000 EUR	2016	2015
January	1,137	0
February	1,195	0
March	1,189	0

VaR (99 % / 10 days) overall market risk (mean)

in '000 EUR	2016	2015
January	15,355	0
February	16,354	0
March	17,648	0

(20) CONSOLIDATED CAPITAL AND REGULATORY CAPITAL REQUIREMENTS

Regulatory own funds are calculated in accordance with the requirements of the CRR arising from EU Regulation No. 575/2013.

Total risk exposure according to CRR

in '000 EUR	31.03.2016	31.12.2015
Risk-weighted exposure amount	7,331,736	7,370,274
Total risk exposure amount for		
position, foreign exchange and		
commodities risks	343	428
Total risk exposure amount for		
operational risk	450,246	419,047
Total risk exposure amount for		
credit valuation adjustment	46,917	43,232
Total risk exposure amount	7,829,242	7,832,981

Common Equity Tier 1 capital (CET1) according to CRR

in '000 EUR	31.03.2016	31.12.2015
Capital instruments eligible as		
CET1 capital	184,327	184,327
Retained earnings	572,348	572,411
Accumulated other comprehensive		
income	7,160	7,160
Other reserves	129,024	129,024
Transitional adjustment due to		
grandfathered CET1 capital		
instruments	18,000	21,000
Minority interests given recognition		
in CET1 capital	15	14
Transitional adjustment due to		
additional minority interests	13	27
Adjustments to CET1 due to		
prudential filters	-23,493	-18,159
Intangible assets	-933	-785
Excess of deduction from AT1		
items over AT1 capital	-370	-469
Other transitional adjustments to		
CET1 capital	-13,074	-19,702
Common equity Tier 1 capital		
(CET1)	873,017	874,848

Additional Tier 1 capital (AT1) according to CRR

in '000 EUR	31.03.2016	31.12.2015
Instruments issued by subsidiaries		
that are given recognition in AT1		
capital	5	5
Transitional adjustment due to		
additional recognition in AT1		
capital of instruments issued by		
subsidiaries	-2	-3
Other transitional adjustments to		
AT1 capital	-373	-471
Excess of deduction from AT1		
items over AT1 capital (deducted		
in CET1)	370	469
Additional Tier 1 capital (AT1)	0	0

Tier 2 capital (T2)

in '000 EUR	31.03.2016	31.12.2015
Capital instruments and subordina-		
ted loans eligible as T2 capital	277,692	289,907
Instruments issued by subsidiaries		
that are given recognition in T2		
capital	6	6
Transitional adjustments du to ad-		
ditional recognition in T2 capital of		
instruments issued by subsidiaries	-2	-3
Tier 2 capital (T2)	277,696	289,910

in '000 EUR	31.03.2016	31.12.2015
Common equity Tier 1 capital		
(CET1)	873,017	874,848
Additional Tier 1 capital (AT1)	0	0
Tier 1 capital	873,017	874,848
Tier 2 capital (T2)	277,696	289,910
Own funds	1,150,713	1,164,758
CET1 capital ratio	11.15%	11.17%
Surplus of CET1 capital	520,701	522,364
T1 capital ratio	11.15%	11.17%
Surplus of T1 capital	403,262	404,870
Total capital ratio	14.70%	14.87%
Surplus of total capital	524,373	538,120

G. DISCLOSURES PERTAINING TO AUSTRIAN LAW

(21) AUSTRIAN LAW

In line with Section 59a Austrian Banking Act in conjunction with Section 245a (1) Austrian Corporate Code (UGB), the consolidated financial statements were prepared in accordance with International Financial Reporting Standards applicable in the EU. In line with Section 59a Austrian Banking Act, the disclosures per Section 64 (1) no. 1-15 and (2) Austrian Banking Act and Section 245a (1) and (3) UGB are to be incorporated in the Notes to the consolidated financial statements.

DECLARATION OF THE STATUORY REPRESENTATIVES WITH RESPECT TO THE INTERIM REPORT PER SECTION 87 (1) NO. 3 AUSTRIAN STOCK EXCHANGE ACT (BÖRSEG)

We confirm that to the best of our knowledge the condensed consolidated interim financial statements prepared in accordance with applicable accounting standards (IAS 34) provide a true and fair view of the Group's assets and liabilities, financial condition, and results of operation, and that the Group semi annual management report provides a true and fair view of the Group's assets and liabilities, financial condition, and results of operation in relation to key events in the first three months of the fiscal year and the significance thereof with respect to both the condensed consolidated interim financial statements and to material risks and contingencies accruing in the remaining nine months of the fiscal year.

This interim report was not subjected to an audit or reviewed by an auditor.

Bregenz, 20 May 2016

Vorarlberger Landes- und Hypothekenbank Aktiengesellschaft

The members of the Managing Board

Michael Grahammer CEO, Chairman of the Managing Board

Sales Corporate Customers, Accounting

Johannes Hefel Managing Board member

Sales Private Customers


Michel Haller Managing Board member

Risk Management

BRANCH OFFICES | SUBSIDIARIES

Vorarlberg:	Vorarlberger Lai	ndes- und Hypothekenbank Aktieng	gesellschaft, www.hypovbg	.at
	Headquarter:	A-6900 Bregenz, Hypo-Passage 1	T +43 (0) 50 414-1000	F -1050
	6700 Bludenz	Am Postplatz 2	T +43 (0) 50 414-3000	F -3050
	6850 Dornbirn	Rathausplatz 6	T +43 (0) 50 414-4000	F -4050
	6850 Dornbirn	Messepark, Messestraße 2	T +43 (0) 50 414-4200	F -4250
	6863 Egg	Wälderpark, HNr. 940	T +43 (0) 50 414-4600	F -4650
	6800 Feldkirch	Neustadt 23	T +43 (0) 50 414-2000	F -2050
	6800 Feldkirch	LKH Feldkirch, Carinagasse 47-49	T +43 (0) 50 414-2400	F -2450
	6840 Götzis	Hauptstraße 4	T +43 (0) 50 414-6000	F -6050
	6971 Hard	Landstraße 9	T +43 (0) 50 414-1600	F -1650
	6973 Höchst	Hauptstraße 25	T +43 (0) 50 414-5200	F -5250
		Bahnhofstraße 19	T +43 (0) 50 414-6200	F -6250
		Hofsteigstraße 2a	T +43 (0) 50 414-6400	F -6450
	6764 Lech	HNr. 138	T +43 (0) 50 414-3800	F -3850
	6890 Lustenau	Kaiser-Franz-Josef-Straße 4a	T +43 (0) 50 414-5000	F -5050
	6830 Rankweil	Ringstraße 11	T +43 (0) 50 414-2200	F -2250
	6780 Schruns	Jakob-Stemer-Weg 2	T +43 (0) 50 414-3200	F -3250
Kleinwalsertal:	Varaulhaumau Lam	dee und Uynethekenhenk Aktionss	a a lla a ha fè	
Kieinwaisertai:	6991 Riezlern, Wal	ides- und Hypothekenbank Aktienge	T +43 (0) 50 414-8000	F -8050
	OJJI Meziem, wai	serstrane 31	1 +43 (0) 30 414-8000	1 -0030
Vienna:	Vorarlberger Lan	ndes- und Hypothekenbank Aktienge	esellschaft	
	1010 Vienna, Brand		T +43 (0) 50 414-7400	F -7450
	Mobile Sales Unit		T +43 (0) 50 414-7700	F -7750
Styria:		ides- und Hypothekenbank Aktienge	esellschaft	
	8010 Graz, Joanne	eumring 7	T +43 (0) 50 414-6800	F -6850
Upper Austria:		ides- und Hypothekenbank Aktienge		
	4600 Wels, Kaiser-	-Josef-Platz 49	T +43 (0) 50 414-7000	F -7050
Continuentement	Vanaulhauman Lan	daa uud Ilumathalkanbank Aktionmaa	allachaft Duamann	
Switzerland:		des- und Hypothekenbank Aktienges Gallen, www.hypobank.ch	enschaft, bregenz,	
	9004 St. Gallen, B		T +41 (0) 71 228 85-00	F -19
	Joo4 St. Gallell, D	alingasse 1	1 +41 (0) /1 220 03-00	1 -13
Subsidiaries:				
Vorarlberg:		& Leasing GmbH, www.hypo-il.at		
	6850 Dornbirn, Po	ststraße 11	T +43 (0) 50 414-4400	F -4450
	Hyno Versicheru	ngsmakler, www.hypomakler.at		
	6850 Dornbirn, Po		T +43 (0) 50 414-4100	F -4150
	JOJO DOMINIM, FO	313ti GDC 11	1 773 (0) 30 414-4100	1 -4100
Italy:	Hypo Vorarlberg	Leasing AG, www.hypoleasing.it		
•		alileo-Galilei-Straße 10 H	T +39 0471 060-500	F -550

^{*050-}number for local rate



This document constitutes a supplement (the "First Supplement") for the purposes of Article 13 of the Luxembourg Law on Prospectuses (as defined below) which implements Directive 2003/71/EC of the European Parliament and the Council of 4 November 2003, as amended (the "Prospectus Directive"), into the Luxembourg law to two base prospectuses of Vorarlberger Landes- und Hypothekenbank Aktiengesellschaft (the "Issuer"): (i) the base prospectus in respect of non-equity securities within the meaning of Article 22 No. 6 (4) of the Commission Regulation (EC) No. 809/2004 of 29 April 2004, as amended (the "Commission Regulation") and (ii) the base prospectus in respect of Pfandbriefe within the meaning of Article 22 No. 6 (3) of the Commission Regulation, as amended (together, the "Debt Issuance Programme Prospectus" or the "Prospectus").

This First Supplement is supplemental to, and should be read in conjunction with the Prospectus dated 3 August 2016.

Vorarlberger Landes- und Hypothekenbank Aktiengesellschaft

EUR 7,000,000,000 Debt Issuance Programme (the "Programme")

The Issuer has requested the Commission de Surveillance du Secteur Financier of the Grand Duchy of Luxembourg (the "CSSF") in its capacity as competent authority under the Luxembourg Law relating to prospectuses for securities (Loi relative aux prospectus pour valeurs mobilières, the "Luxembourg Law on Prospectuses"), which implements the Directive 2003/71/EC of the European Parliament and the Council of 4 November 2003 as amended, to provide the competent authorities in the Federal Republic of Germany, the United Kingdom of Great Britain and Northern Ireland, the Republic of Ireland, the Republic of Austria and The Netherlands as soon as possible after approval of this First Supplement has been granted, with a certificate of such approval (the "Notification") attesting that the First Supplement has been drawn up in accordance with the Luxembourg Law on Prospectuses. The Issuer may request the CSSF to provide competent authorities in additional host Member States within the European Economic Area with a Notification.

This First Supplement will be published in the same way as the Debt Issuance Programme Prospectus in electronic form on the website of the Luxembourg Stock Exchange (www.bourse.lu) and on the website of the Issuer (www.hypovbg.at).

In accordance with Article 13 paragraph 2 of the Luxembourg Law, where the Prospectus relates to an offer of Notes to the public, investors who have already agreed to purchase or subscribe for Notes before this First Supplement is published have the right, exercisable within a time limit of two working days after the publication of this First Supplement, until 9 November 2016, to withdraw their acceptances provided that the new factor, mistake or inaccuracy referred to in Article 13 paragraph 1 of the Luxembourg Law arose before the final closing of the offer to the public and the delivery of the Notes.

This First Supplement may only be used for the purpose for which it has been published as set out below. This First Supplement may not be used for the purpose of an offer or solicitation by and to anyone in any jurisdiction in which such offer or solicitation is not authorised or to any person to whom it is unlawful to make such an offer or solicitation.

This First Supplement does not constitute an offer or an invitation to subscribe for or purchase any of the Notes.

Vorarlberger Landes- und Hypothekenbank Aktiengesellschaft ("Hypo Landesbank Vorarlberg", "Hypo Vorarlberg" or the "Issuer") with its registered office in Bregenz, the Republic of Austria, is solely responsible for the information given in this First Supplement.

The Issuer hereby declares that, having taken all reasonable care to ensure that such is the case, the information contained in this First Supplement is, to the best of its knowledge, in accordance with the facts and contains no omission likely to affect its import.

Terms defined or otherwise attributed meanings in the Prospectus have the same meaning in this First Supplement.

This First Supplement shall only be distributed in connection with and should only be read in conjunction with the Prospectus.

To the extent that there is any inconsistency between any statement in this First Supplement and any other statement in or incorporated by reference in the Prospectus, the statements in this First Supplement will prevail.

Save as disclosed in this First Supplement, there has been no other significant new factor, material mistake or inaccuracy relating to information included in the Prospectus which is capable of affecting the assessment of Notes issued under the Programme since the publication of the Prospectus.

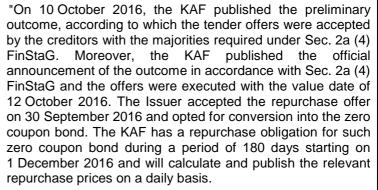
The Issuer has confirmed to the Dealers that the Prospectus and this First Supplement contain all information with regard to the Issuer and the Notes which is necessary to enable investors to make an informed assessment of the assets and liabilities, financial position, profit and losses and prospects of the Issuer and the rights attaching to the Notes which is material in the context of the Programme and the issue and offering of Notes thereunder; that the information contained therein with respect to the Issuer and the Notes is accurate and complete in all material respects and is not misleading; that the opinions and intentions expressed therein with respect to the Issuer and the Notes are honestly held; that there are no other facts with respect to the Issuer or the Notes the omission of which would make the Prospectus and this First Supplement misleading in any material respect; and that all reasonable enquiries have been made to ascertain all facts and to verify the accuracy of all statements contained therein.

No person has been authorised to give any information which is not contained in or not consistent with the Prospectus or this First Supplement or any other document entered into in relation to the Programme or any information supplied by the Issuer or such other information as in the public domain and, if given or made, such information must not be relied upon as having been authorised by the Issuer, the Dealers or any of them.

To the extent permitted by the laws of any relevant jurisdiction, neither the Arranger nor any Dealer nor any other person mentioned in the Prospectus or this First Supplement, excluding the Issuer, is responsible for the information contained in the Prospectus or this First Supplement or any Final Terms or any other document incorporated therein by reference, and accordingly, and to the extent permitted by the laws of any relevant jurisdiction, none of these persons accepts any responsibility for the accuracy and completeness of the information contained in any of these documents.

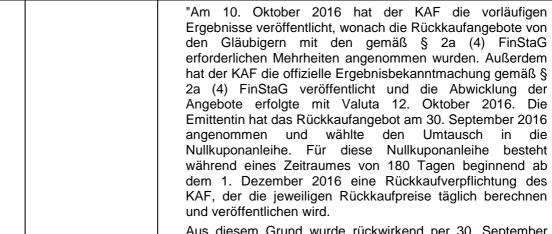
The following changes are made to the Prospectus

- 1. The eighth paragraph of the right column of "Element B.13 Recent events" under the heading "Summary - Section B - Issuer" on pages 11 to 13 of the Prospectus shall be deleted.
- 2. The following shall be inserted below the ninth paragraph of the right column of "Element B.13 - Recent events" under the heading "Summary - Section B - Issuer" on pages 11 to 13 of the Prospectus:



For this reason, the existing risk provisions concerning the promissory note loan were reduced retroactively to approximately EUR 3 million as of 30 September 2016. Furthermore, the existing risk provisions concerning the liquidity to Pfandbriefbank were reduced from 50% to 12% (for already settled payments) respectively 15% (for future payments)."

- 3. The eighth paragraph of the right column of "Element B.13 Letzte Ereignisse" under the heading "German Translation of the Summary" on pages 30 to 33 of the Prospectus shall be deleted.
- 4. The following shall be inserted below the ninth paragraph of the right column of "Element B.13 - Letzte Ereignisse" under the heading "German Translation of the Summary" on pages 30 to 33 of the Prospectus:



Aus diesem Grund wurde rückwirkend per 30. September

2016 die bestehende Risikovorsorge betreffend des
Schuldscheindarlehens auf ca. EUR 3 Mio. reduziert.
Bezüglich der Liquiditätsbereitstellung für die Pfandbriefbank
wurde die bestehende Risikovorsorge von 50% auf 12% (für
getätigte Zahlungen) bzw. 15% (für künftige Zahlungen)
reduziert."

- 5. The eighth paragraph of the section "If a member institution of the Pfandbriefstelle fails to meet its obligations towards Pfandbriefstelle and/or the Pfandbriefbank (Österreich) AG or if Pfandbriefbank (Österreich) AG fails to meet its obligations, this could have negative effects on the Issuer's assets, financial position and results of operations" under the heading "Risk Factors Risk Factors regarding Hypo Landesbank Vorarlberg" on pages 58 and 59 of the Prospectus shall be deleted.
- 6. The following shall be inserted below the ninth paragraph of the section "If a member institution of the Pfandbriefstelle fails to meet its obligations towards Pfandbriefstelle and/or the Pfandbriefbank (Österreich) AG or if Pfandbriefbank (Österreich) AG fails to meet its obligations, this could have negative effects on the Issuer's assets, financial position and results of operations" under the heading "Risk Factors Risk Factors regarding Hypo Landesbank Vorarlberg" on pages 58 and 59 of the Prospectus:

"The Kärntner Ausgleichszahlungsfonds ("KAF") has published a tender offer (consisting of a cash offer and a conversion offer) for the HETA Notes which would result in such HETA Notes being sold to the KAF or converted into a zero coupon bond that can be resold to the KAF at a price that is calculated and published on a daily basis. The KAF has notified that the required majorities for acceptance have been reached.

For this reason, the existing risk provisions concerning the promissory note loan were reduced retroactively to approximately EUR 3 million as of 30 September 2016. Furthermore, the existing risk provisions concerning the liquidity to Pfandbriefbank were reduced from 50% to 12% (for already settled payments) respectively 15% (for future payments)."

- 7. The ninth paragraph of the section "TREND INFORMATION" under the heading "Vorarlberger Landes- und Hypothekenbank Aktiengesellschaft as Issuer" on pages 302 and 303 of the Prospectus shall be deleted.
- 8. The following shall be inserted below the tenth paragraph of the section "TREND INFORMATION" under the heading "Vorarlberger Landes- und Hypothekenbank Aktiengesellschaft as Issuer" on pages 302 and 303 of the Prospectus:

"On 10 October 2016, the KAF published the preliminary outcome, according to which the tender offers were accepted by the creditors with the majorities required under Sec. 2a (4) FinStaG. Moreover, the KAF published the official announcement of the outcome in accordance with Sec. 2a (4) FinStaG and the offers were executed with the value date of 12 October 2016. The Issuer accepted the repurchase offer on 30 September 2016 and opted for conversion into the zero coupon bond. The KAF has a repurchase obligation for such zero coupon bond during a period of 180 days starting on 1 December 2016 and will calculate and publish the relevant repurchase prices on a daily basis.

For this reason, the existing risk provisions concerning the promissory note loan were reduced retroactively to approximately EUR 3 million as of 30 September 2016. Furthermore, the existing risk provisions concerning the liquidity to Pfandbriefbank were reduced from 50% to 12% (for already settled payments) respectively 15% (for future payments)."

- 9. The eighth paragraph of the section "Debt moratorium at HETA" under the heading "Vorarlberger Landes- und Hypothekenbank Aktiengesellschaft as Issuer RECENT DEVELOPMENTS AND OUTLOOK" on pages 310 and 311 of the Prospectus shall be deleted.
- 10. The following shall be inserted below the ninth paragraph of the section "Debt moratorium at HETA" under the heading "Vorarlberger Landes- und Hypothekenbank Aktiengesellschaft as Issuer RECENT DEVELOPMENTS AND OUTLOOK" on pages 310 and 311 of the Prospectus:

"On 10 October 2016, the KAF published the preliminary outcome, according to which the tender offers were accepted by the creditors with the majorities required under Sec. 2a (4) FinStaG. Moreover, the KAF published the official announcement of the outcome in accordance with Sec. 2a (4) FinStaG and the offers were executed with the value date of 12 October 2016. The Issuer accepted the repurchase offer on 30 September 2016 and opted for conversion into the zero coupon bond. The KAF has a repurchase obligation for such zero coupon bond during a period of 180 days starting on 1 December 2016 and will calculate and publish the relevant repurchase prices on a daily basis.

For this reason, the existing risk provisions concerning the promissory note loan were reduced retroactively to approximately EUR 3 million as of 30 September 2016. Furthermore, the existing risk provisions concerning the liquidity to Pfandbriefbank were reduced from 50% to 12% (for already settled payments) respectively 15% (for future payments)."

ADDRESSES

Issuer

Vorarlberger Landes- und Hypothekenbank Aktiengesellschaft Hypo-Passage 1 6900 Bregenz Republic of Austria

Fiscal and Paying Agent

Deutsche Bank Aktiengesellschaft Trust & Securities Services Taunusanlage 12 60325 Frankfurt am Main Federal Republic of Germany

Austrian Fiscal Agent

(for Notes (including Pfandbriefe) in bearer form with an Austrian International Securities Identification Number (ISIN) for which OeKB acts as Clearing System)

Vorarlberger Landes- und Hypothekenbank Aktiengesellschaft Hypo-Passage 1 6900 Bregenz Republic of Austria

Listing Agent in the Grand Duchy of Luxembourg

Banque de Luxembourg 14, boulevard Royal 2449 Luxembourg Grand Duchy of Luxembourg