

TOKYO STOCK EXCHANGE, INC. OSAKA EXCHANGE, INC. JPX MARKET INNOVATION & RESEARCH, INC.

JPX DATA CATALOGUE

(English) 2022/6

~Equities (Part 1)~

Introduction

How to read Service ID

Each service has its identical Service ID. Service ID can be interpreted as below.

Table: Category and its Code

Category	Code
Equities	A
Derivatives	В
Indices	С

The services have serial number by each code. For example, A001 means the first data among equities category.

The data catalogue is divided by category and Equities part are further divided into Part 1 and Part 2.

Granularity of this Data Catalogue

This data catalogue shows the list of available datasets. In case of paid data, there might be cases that the single dataset cannot be bought. For details, please contact from address in each data catalogue.

List of Indices

The list of indices offered in each data service is in the "List_of_Indices" sheet of the Excel file on this website. Please refer to it together with this data catalogue.

Exemption from Liability

The JPX Data Catalogue provided on this website is a compilation of data services offered by Tokyo Stock Exchange, Inc. (TSE), Osaka Exchange, Inc. (OSE) and JPX Market Innovation & Research, Inc. (JPXI) on the JPX website, JPX data Cloud, and other channels. While every effort is made by TSE, OSE and JPXI to ensure there are no errors or omissions, TSE, OSE and JPXI do not guarantee the accuracy, timeliness, suitability, or completeness of the information.

The information and other content on this site may be revised, or its publication terminated without prior notice.

Due to the timing of updates, the JPX data Catalogue may sometimes not contain the latest information. Please refer to the URLs provided in the JPX Data catalogue and other related information for the latest information on each data service.

Equities (Part 1)

		Equitios (Full 1)
P.5	A001	[ToSTNeT Trading Information - Super-Block Execution of Single-Issue Trading] ToSTNeT Trading Information -
		Super-Block Execution of Single-Issue Trading
P.6	A002	[Short Selling Regulation-Information] List of Triggered Stocks
P.7	A003	[Short Selling Regulation-Information] List of Primary Listing Market
P.8	A004	[Documents Available for Public Inspection] Information on Outstanding Short Selling Positions
P.9	A005	[Regulatory Measures, etc., Concerning Margin Trading] Regulatory Measures, etc.
P.10	A006	[Regulatory Measures, etc., Concerning Margin Trading] Transition of Customer margin ratio, etc.
P.11		[Daily Publication, etc., Concerning Margin Trading] Issues subject to Special Notification
	800A	[Daily Publication, etc., Concerning Margin Trading] Daily Publication
	A009	[Statistics (Equities)] <short selling="" value=""> Daily, Monthly</short>
	A010	[Statistics (Equities)] <other statistics=""> Stock Price Average</other>
	A011	[Statistics (Equities)] <other statistics=""> Market Capitalization by Industry Sector</other>
	A012	[Statistics (Equities)] <other statistics=""> Ranking of Stocks by Market Capitalization</other>
P.17	A013	[Statistics (Equities)] <other statistics=""> Market Capitalization</other>
P.18	A014	[Statistics (Equities)] <other statistics=""> Average Yield</other>
P.19	A015	[Statistics (Equities)] <other statistics=""> PER/PBR</other>
P.20	A016	[Statistics (Equities)] <other statistics=""> Financing by Listed Companies</other>
P.21	A017	[Statistics (Equities)] < Other Statistics > List of TSE-listed Issues
P.22	A018	[Statistics (Equities)] <other statistics=""> Monthly Trading Value of Most Active Stocks(Domestic)</other>
P.23	A019	[Statistics (Equities)] <other statistics=""> Trading Volume & Value, etc.</other>
P.24	A020	[Statistics (Equities)] <outstanding ,="" etc.="" margin="" trading=""> Outstanding Margin Trading , etc.</outstanding>
P.25	A021	[Statistics (Equities)] [Japanese Only] <outstanding ,="" etc.="" margin="" trading=""> Shinagashi-ryo (Margin Fee)</outstanding>
P.26	A022	[Statistics (Equities)] [Japanese Only] < Outstanding Margin Trading , etc. > Current outstanding margin trading
P.27	A023	$[Statistics\ (Equities)]\ [Japanese\ Only]\ < Outstanding\ Margin\ Trading\ ,\ etc. > \ Historical\ records\ of\ margin\ transaction$
		volume
P.28	A024	[Statistics (Equities)] [Japanese Only] < Outstanding Margin Trading , etc. > Current outstanding margin trading (by
		negotiable margin trading/standardized margin trading)
P.29	A025	[Statistics (Equities)] [Japanese Only] < Outstanding Margin Trading , etc. > Margin Transaction Ratio
P.30	A026	[Statistics (Equities)] [Japanese Only] < Outstanding Margin Trading , etc.> End-of-week outstanding margin
		trading by issue
P.31	A027	[Statistics (Equities)] <other reports=""> ETF Beneficiary Survey</other>
P.32	A028	[Statistics (Equities)] <other reports=""> REIT Investor Survey</other>
P.33	A029	[Statistics (Equities)] <other reports=""> Shareownership Survey</other>
P.34	A030	[Statistics (Equities)] <other reports=""> Summary of Earnings Digests by Listed Companies</other>
P.35	A031	[Statistics (Equities)] <other reports=""> Summary of Employee Stock Ownership Plan</other>
P.36	A032	[Statistics (Equities)] < Trading by Type of Investors > CB
P.37	A033	[Statistics (Equities)] < Trading by Type of Investors > ETF
P.38	A034	[Statistics (Equities)] < Trading by Type of Investors > REIT
P.39	A035	[Statistics (Equities)] < Trading by Type of Investors > Investments in Listed Stocks by Nonresidential Investors (by
		region)
P.40	A036	[Statistics (Equities)] < Trading by Type of Investors > Equities
P.41	A037	[Statistics (Equities)] Monthly Quotations
P.42	A038	[Statistics (Equities)] Weekly Program Trading Report
P.43	A039	[Statistics (Equities)] Daily Report
P.44	A040	[Statistics (Equities)] Monthly Statistics Report
P.45	A041	[Statistics (Equities)] Daily Index Arbitrage Report
P.46	A042	[Kenri-Shori (Rights processing)] [Japanese Only] Issues adopting buy/sell price based on Nyusatsu (auction), etc.
D 47	A O 4 O	
r.4/	A043	[Kenri-Shori (Rights processing)] [Japanese Only] Issues adopting buy/sell price based on Bunkatsu-Hiritsu (split ratio)
P.48	A044	[List of Standardized/Loan Margin Trading Issues] Disqualfied Issues

P.49	A045	[List of Standardized/Loan Margin Trading Issues] Selected Issues
P.50	A046	[API Service for Last Sales Information] API Service for Last Sales Information
P.51	A047	[Alternative Data Service] arrowhead System Stats
P.52	A048	[Investor Transcript Service] Investor Transcript
P.53	A049	[TSE Timely Disclosure Corpus Service] TSE Timely Disclosure Corpus
P.54	A050	[Real Time Market Data] FLEX Full
P.55	A051	[Real Time Market Data] FLEX Standard



ToSTNeT Trading Information - Super-Block Execution of Single-Issue Trading

ToSTNeT Trading Information - Super-Block Execution of Single-Issue Trading

Overview

Contents

Information on trading whose trading value is JPY 5 billion or higher in single-issue trading (ToSTNeT-1) (excluding trading for which both sale and purchase are entrusted by customers)

Format

Excel	CSV	API	PDF	HTML	Other
0					web

Channel

JPX Website

Data Frequency

Each time

Upload Timing

16:00

Historical Data

Last 2 weeks

Price

Free

For more details, please check below URL.

https://www.jpx.co.jp/english/markets/equities/tostnet/index.html

Contact

Tokyo Stock Exchange, Inc. Equities



List of Triggered Stocks

Short Selling Regulation-Informatior

Overview

Contents

List of Triggered Stocks

Format

Excel	CSV	API	PDF	HTML	Other
0					web

Channel

JPX Website

Data Frequency

Daily

Upload Timing

16:30

Historical Data

Last 1 year

Price

Free

For more details, please check below URL.

https://www.jpx.co.jp/english/markets/equities/ss-reg/index.html

Contact

Tokyo Stock Exchange, Inc. Equities



List of Primary Listing Market

Short Selling Regulation-Information

Overview

Contents

List of Primary Listing Market

Format

Excel	CSV	API	PDF	HTML	Other
0					web

Channel

JPX Website

Data Frequency

Monthly (In case there is new listing or delisting next business day, it will be updated each time)

Upload Timing

17:00

Historical Data

Last 1 year

Price

Free

For more details, please check below URL.

https://www.jpx.co.jp/english/markets/equities/ss-reg/01.html

Contact

Tokyo Stock Exchange, Inc. Equities



Information on Outstanding Short Selling Positions

Documents Available for Public Inspection

Overview

Contents

TSE publishes information on the outstanding short selling positions through the website in cases where outstanding short selling position ratios included in information on outstanding short selling positions for designated securities are 0.5% or more.

Format

Excel	CSV	API	PDF	HTML	Other
0					web

Channel

JPX Website

Data Frequency

Daily

Upload Timing

16:30

Historical Data

Last 1 year

Price

Free

For more details, please check below URL.

https://www.jpx.co.jp/english/markets/public/short-selling/index.html

Contact

Tokyo Stock Exchange, Inc. Equities



Regulatory Measures, etc.

Regulatory Measures, etc., Concerning Margin Trading

Overview

Contents

Issues Subject to Margin Trading Restriction

Format

Excel	CSV	API	PDF	HTML	Other
				0	web

Channel

JPX Website

Data Frequency

Each time

Upload Timing

16:30

Historical Data

From the regulated day to about a week after restriction was removed

Price

Free

For more details, please check below URL.

https://www.jpx.co.jp/english/markets/equities/margin-reg/index.html

Contact

Tokyo Stock Exchange, Inc. Equities



Transition of Customer margin ratio, etc.

Regulatory Measures, etc., Concerning Margin Trading

Overview

Contents

Transition of Customer margin ratio, etc.

Format

Excel	CSV	API	PDF	HTML	Other
				0	web

Channel

JPX Website

Data Frequency

Each time

Upload Timing

Each time

Historical Data

31778

Price

Free

For more details, please check below URL.

https://www.jpx.co.jp/english/markets/equities/margin-reg/01.html

Contact

Tokyo Stock Exchange, Inc. Equities



Issues subject to Special Notification

Daily Publication, etc., Concerning Margin Trading

Overview

Contents

TSE publishes the names of Issues Subject to Daily Publication whose outstanding margin transactions have continued to increase as Issues Subject to Special Notification, and informs trading participants and investors of each respective issue's accumulating outstanding margin transactions and other information.

Format

Excel	CSV	API	PDF	HTML	Other
				0	web

Channel

JPX Website

Data Frequency

Each time

Upload Timing

16:30

Historical Data

From the subject day to the removal day

Price

Free

For more details, please check below URL.

https://www.jpx.co.jp/english/markets/equities/margin-daily/01.html

Contact



Daily Publication

Daily Publication, etc., Concerning Margin Trading

Overview

Contents

Issues are subject to daily publication of outstanding margin transactions to alert investors on the use of margin trading. They do not implement regulatory measures on margin trading.

Format

Excel	CSV	API	PDF	HTML	Other
				0	web

Channel

JPX Website

Data Frequency

Each time

Upload Timing

16:30

Historical Data

From the published day to about a week after designation was removed

Price

Free

For more details, please check below URL.

https://www.jpx.co.jp/english/markets/equities/margin-daily/index.html

Contact

Tokyo Stock Exchange, Inc. Equities



<Short Selling Value> Daily, Monthly

Statistics (Equities)

Overview

Contents

TSE posts the aggregated trading value of short selling trades on stocks, ETFs, REITs, and subscription warrant securities executed in the auction markets.

Format

Excel	CSV	API	PDF	HTML	Other
			0		web

Channel

JPX Website

Data Frequency

Daily, monthly

Upload Timing

16:00 every day and 15:30 on the 5th business day of every month

Historical Data

Daily is last 1 month and Monthly is last 5 years

Price

Free

For more details, please check below URL.

https://www.jpx.co.jp/english/markets/statistics-equities/short-selling/index.html

Contact

Tokyo Stock Exchange, Inc. Equities



< Other Statistics > Stock Price Average

Statistics (Equities)

Overview

Contents

Stock price average (Weighted stock price average, Arithmetic stock price average) since Jan, 1998 is available.

Format

Excel	CSV	API	PDF	HTML	Other
0					web

Channel

JPX Website

Data Frequency

Monthly

Upload Timing

After 13:00 of the first business day every month

Historical Data

From 1998

Price

Free

For more details, please check below URL.

https://www.jpx.co.jp/english/markets/statistics-equities/misc/03.html

Contact

Tokyo Stock Exchange, Inc. Equities, Data Services 050-3377-7774



< Other Statistics > Market Capitalization by Industry Sector

Statistics (Equities)

Overview

Contents

Month-ending market capitalization by industry sector (1st section) of last 10 years. On and after April 2022: Market Capitalization by Industry Sector indicate that of the Prime Market.

Format

Excel	CSV	API	PDF	HTML	Other
			0		web

Channel

JPX Website

Data Frequency

Monthly

Upload Timing

After 13:00 of the first business day every month

Historical Data

Last 10 years

Price

Free

For more details, please check below URL.

https://www.jpx.co.jp/english/markets/statistics-equities/misc/02-01.html

Contact

Tokyo Stock Exchange, Inc. Equities, Data Services 050-3377-7774



< Other Statistics > Ranking of Stocks by Market Capitalization

Statistics (Equities)

Overview

Contents

Month-ending ranking of stock by market capitalization by market section of last 10 years.

Format

Excel	CSV	API	PDF	HTML	Other
			0		web

Channel

JPX Website

Data Frequency

Monthly

Upload Timing

After 13:00 of the first business day every month

Historical Data

Last 10 years

Price

Free

For more details, please check below URL.

https://www.jpx.co.jp/english/markets/statistics-equities/misc/02-02.html

Contact

Tokyo Stock Exchange, Inc. Equities, Data Services

050-3377-7774



<Other Statistics> Market Capitalization

Statistics (Equities)

Overview

Contents

Month-ending market capitalization information by market section since May, 1949 is available.

Format

Excel	CSV	API	PDF	HTML	Other
0					web

Channel

JPX Website

Data Frequency

Monthly

Upload Timing

After 13:00 of the first business day every month

Historical Data

From May 1949

Price

Free

For more details, please check below URL.

https://www.jpx.co.jp/english/markets/statistics-equities/misc/02.html

Contact

Tokyo Stock Exchange, Inc. Equities, Data Services 050-3377-7774



Overview

Contents

Average yield (Average yield, Ave yield of Div. Paying Cos., Weighted Ave. of yield) since Jan, 1998 is available.

Format

Excel	CSV	API	PDF	HTML	Other
0					web

Channel

JPX Website

Data Frequency

Monthly

Upload Timing

After 13:00 of the first business day every month

Historical Data

From 1998

Price

Free

For more details, please check below URL.

https://www.jpx.co.jp/english/markets/statistics-equities/misc/03.html

Contact

Tokyo Stock Exchange, Inc. Equities, Data Services 050-3377-7774



Overview

Contents

Month-ending Average PER and PBR by Size, Types of Industry (Consolidated) and Section (Non-Consolidated) is available.

Format

Excel	CSV	API	PDF	HTML	Other
0			0		web

Channel

JPX Website

Data Frequency

Monthly

Upload Timing

After 13:00 of the first business day every month

Historical Data

From 2005

Price

Free

For more details, please check below URL.

https://www.jpx.co.jp/english/markets/statistics-equities/misc/04.html

Contact

Tokyo Stock Exchange, Inc. Equities, Data Services 050-3377-7774



< Other Statistics > Financing by Listed Companies

Statistics (Fquities)

Overview

Contents

Information on Financing by listed companies since 1998 is available.

Format

Excel	CSV	API	PDF	HTML	Other
0					web

Channel

JPX Website

Data Frequency

Monthly

Upload Timing

13:00 20th every month

Historical Data

From 1998

Price

Free

For more details, please check below URL.

https://www.jpx.co.jp/english/markets/statistics-equities/misc/06.html

Contact

Tokyo Stock Exchange, Inc. Equities, Data Services 050-3377-7774



<Other Statistics> List of TSE-listed Issues

Statistics (Equities)

Overview

Contents

List of TSE-listed Issues as of previous month-end is available.

Format

Excel	CSV	API	PDF	HTML	Other
0					web

Channel

JPX Website

Data Frequency

Monthly

Upload Timing

After 9:00 of the third business day every month

Historical Data

Last month

Price

Free

For more details, please check below URL.

https://www.jpx.co.jp/english/markets/statistics-equities/misc/01.html

Contact

Tokyo Stock Exchange, Inc. Equities, Data Services

050-3377-7774



<Other Statistics> Monthly Trading Value of Most Active Stocks(Domestic)

Statistics (Equities)

Overview

Contents

Monthly trading value of most active domestic stocks in the Prime Market, Standard Market, and Growth Market is available.

Format

Excel	CSV	API	PDF	HTML	Other
			0		web

Channel

JPX Website

Data Frequency

Monthly

Upload Timing

After 13:00 of the fifth business day every month

Historical Data

Last 10 years

Price

Free

For more details, please check below URL.

https://www.jpx.co.jp/english/markets/statistics-equities/misc/00-01.html

Contact

Tokyo Stock Exchange, Inc. Equities, Data Services

050-3377-7774



<Other Statistics> Trading Volume & Value, etc.

Statistics (Equities)

Overview

Contents

Monthly trading volume and trading value information is available in each category from 1985, and yearly information is available from 1949.

Format

Excel	CSV	API	PDF	HTML	Other
0					web

Channel

JPX Website

Data Frequency

Monthly

Upload Timing

After 13:00 of the fifth business day every month

Historical Data

Monthly is from 1985 and Yearly is from 1949

Price

Free

For more details, please check below URL.

https://www.jpx.co.jp/english/markets/statistics-equities/misc/index.html

Contact

Tokyo Stock Exchange, Inc. Equities, Data Services 050-3377-7774



< Outstanding Margin Trading, etc. > Outstanding Margin Trading, etc.

Statistics (Equities)

Overview

Contents

TSE publishes, on the next business day, information on the daily outstanding margin trading of the following issues designated by TSE. 1. Issues subject to margin trading restriction 2. Issues Subject to Daily Publication 3. Securities on Alert 4. Of issues subject to an alert regarding unclear information, those TSE deems necessary 5. Issues subject to a notice for precaution on the use of stock lending issued by JAPAN SECURITIES FINANCE CO., LTD. 6. Issues subject to a restriction/suspension of stock lending applications implemented by JAPAN SECURITIES FINANCE CO., LTD. Note: Issues under 5 and 6 shall be excluded from the scope of publication after around six months. However, if these excluded issues then fall under 1 through 4, meaning their data are again published, the "stock (株)" character shall not be written in the issue column of the publication.

Format

Excel	CSV	API	PDF	HTML	Other
0			0		web

Channel

JPX Website

Data Frequency

Daily

Upload Timing

16:00

Historical Data

Last business day

Price

Free

For more details, please check below URL.

https://www.jpx.co.jp/english/markets/statistics-equities/margin/index.html

Contact



[Japanese Only] < Outstanding Margin Trading , etc.> Shinagashi-ryo (Margin Fee)

Statistics (Equities)

Overview

Contents

The number of excess loaned shares and Premium Charge Rates of issues subject to a Premium

Format

Excel	CSV	API	PDF	HTML	Other
0					web

Channel

JPX Website

Data Frequency

Daily

Upload Timing

16:00

Historical Data

Last business day

Price

Free

For more details, please check below URL.

https://www.jpx.co.jp/markets/statistics-equities/margin/01.html

Contact



[Japanese Only] < Outstanding Margin Trading , etc.> Current outstanding margin trading

Statistics (Equities)

Overview

Contents

Outstanding margin trading in equities, preferred equity contribution securities and beneficiary certificates of investment trusts on the Tokyo and Nagoya markets.

Format

Excel	CSV	API	PDF	HTML	Other
0			0		web

Channel

JPX Website

Data Frequency

Weekly

Upload Timing

15:00 every Wednesday, the third business day

Historical Data

Last 1 month

Price

Free

For more details, please check below URL.

https://www.jpx.co.jp/markets/statistics-equities/margin/04.html

Contact



 $[Japanese\ Only]<Outstanding\ Margin\ Trading\ ,\ etc.>\ Historical\ records\ of\ margin\ transaction\ volume$

Statistics (Equities)

Overview

Contents

Historical data of total outstanding margin transactions on TSE and OSE

Format

Excel	CSV	API	PDF	HTML	Other
0			0		web

Channel

JPX Website

Data Frequency

Monthly

Upload Timing

16:00 5th every month

Historical Data

From 2002

Price

Free

For more details, please check below URL.

https://www.jpx.co.jp/markets/statistics-equities/margin/06.html

Contact



[Japanese Only] <Outstanding Margin Trading , etc.> Current outstanding margin trading (by negotiable margin trading/standardized margin trading)

Statistics (Equities)

Overview

Contents

Current outstanding margin trading (by negotiable margin trading/standardized margin trading) on the 2 markets.

Format

Excel	CSV	API	PDF	HTML	Other
0			0		web

Channel

JPX Website

Data Frequency

Weekly

Upload Timing

16:00 every Tuesday, the second business day

Historical Data

Last 1 month

Price

Free

For more details, please check below URL.

https://www.jpx.co.jp/markets/statistics-equities/margin/03.html

Contact



[Japanese Only] < Outstanding Margin Trading, etc.> Margin Transaction Ratio

Overview

Contents

Ratios of new margin sales and purchases to the total trading volume of issues whose margin transactions are published daily or on which special restrictions are imposed

Format

Excel	CSV	API	PDF	HTML	Other
			0		web

Channel

JPX Website

Data Frequency

Daily

Upload Timing

16:30

Historical Data

On the day

Price

Free

For more details, please check below URL.

https://www.jpx.co.jp/markets/statistics-equities/margin/02.html

Contact

Tokyo Stock Exchange, Inc. Equities



 $[Japanese\ Only] < Outstanding\ Margin\ Trading\ ,\ etc. > End-of-week\ outstanding\ margin\ trading\ by\ issue$

Statistics (Equities)

Overview

Contents

End-of-week outstanding margin trading by issue

Format

Excel	CSV	API	PDF	HTML	Other
			0		web

Channel

JPX Website

Data Frequency

Weekly

Upload Timing

16:30 every Tuesday, the second business day

Historical Data

Last 1 month

Price

Free

For more details, please check below URL.

https://www.jpx.co.jp/markets/statistics-equities/margin/05.html

Contact



<Other Reports> ETF Beneficiary Survey

Statistics (Equities)

Overview

Contents

This survey was conducted regarding beneficiaries of domestic ETFs/ETNs(listed on Japanese stock exchanges (Tokyo, Nagoya, Fukuoka, Sapporo)) on the basis of the number of beneficiaries and number of beneficiary rights held, using the multiple beneficiary classifications based on the description in the beneficiary registry. Additionally, based on such data, holding net asset values/holding ratio by beneficiary type, etc. is calculated with total net asset value conversion applied to the overall number of beneficiaries and the number of beneficiary right units by beneficiary type.

Format

Excel	CSV	API	PDF	HTML	Other
0			0		web

Channel

JPX Website

Data Frequency

Yearly

Upload Timing

Yearly

Historical Data

From July 2012

Price

Free

For more details, please check below URL.

https://www.jpx.co.jp/english/markets/statistics-equities/examination/02.html

Contact

Tokyo Stock Exchange, Inc. Equities, Data Services 050-3377-7774 databank-geppou@jpx.co.jp



<Other Reports> REIT Investor Survey

Statistics (Fquities)

Overview

Contents

This survey was conducted on the number of investors and number of investment units held in REITs(listed on stock exchanges in Japan (Tokyo, Nagoya, Fukuoka, Sapporo)) under the multiple investor categories based on the description in the unitholder register. Additionally, based on such data, the overall amount/ratio held by investor type, etc. was calculated based on market prices and the overall number of investors and number of investment units held by investor type.

Format

Excel	CSV	API	PDF	HTML	Other
0			0		web

Channel

JPX Website

Data Frequency

Twice a year

Upload Timing

Twice a year

Historical Data

From August 2014

Price

Free

For more details, please check below URL.

https://www.jpx.co.jp/english/markets/statistics-equities/examination/03.html

Contact

Tokyo Stock Exchange, Inc. Equities, Data Services 050-3377-7774 databank-geppou@jpx.co.jp



<Other Reports> Shareownership Survey

Statistics (Equities

Overview

Contents

This survey was conducted regarding shareholders of listed companies on the basis of the number of shareholders and number of shares held, using the multiple shareholder classifications based on the description in the shareholder registry.

Additionally, based on such data, holding amount/holding ratio by investors type, etc. is collected with market price conversion used for overall number of shareholders and the number of shares by shareholder type.

Format

Excel	CSV	API	PDF	HTML	Other
0			0		web

Channel

JPX Website

Data Frequency

Yearly

Upload Timing

Yearly

Historical Data

Last 10 years

Price

Free

For more details, please check below URL.

https://www.jpx.co.jp/english/markets/statistics-equities/examination/01.html

Contact

Tokyo Stock Exchange, Inc. Equities, Data Services 050-3377-7774



<Other Reports> Summary of Earnings Digests by Listed Companies

Statistics (Fquities)

Overview

Contents

The report summarizes the main sections of kessan tanshin published by listed companies as of the fiscal year and the fiscal year ending in March when there are many financial resuls disclosures.

Format

Excel	CSV	API	PDF	HTML	Other
0			0		web

Channel

JPX Website

Data Frequency

Yearly

Upload Timing

Yearly

Historical Data

Last 6 years

Price

Free

For more details, please check below URL.

https://www.jpx.co.jp/english/markets/statistics-equities/examination/index.html

Contact

Tokyo Stock Exchange, Inc. Equities, Data Services 050-3377-7774



<Other Reports> Summary of Employee Stock Ownership Plan

Statistics (Equities)

Overview

Contents

TSE carries out a survey to calculate the number of shares held by the employee stock ownership plan, the number of participating members, and the status of incentive payments of the companies subject to the survey. These are TSE-listed Japanese companies that have set up an employee stock ownership plan and have concluded a service entrustment agreement with one of five securities companies: Daiwa Securities, SMBC Nikko Securities, Nomura Securities, Mizuho Securities, or Mitsubishi UFJ Morgan Stanley Securities.

Format

Excel	CSV	API	PDF	HTML	Other
			0		web

Channel

JPX Website

Data Frequency

Yearly

Upload Timing

Yearly

Historical Data

From 2009

Price

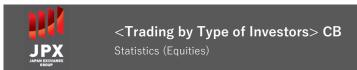
Free

For more details, please check below URL.

https://www.jpx.co.jp/english/markets/statistics-equities/examination/04.html

Contact

Tokyo Stock Exchange, Inc. Equities, Data Services 050-3377-7774 databank-geppou@jpx.co.jp



Overview

Contents

Trading by Type of Investors in CB market.

Format

Excel	CSV	API	PDF	HTML	Other
0			0		web

Channel

JPX Website

Data Frequency

Yearly, monthly, and weekly

Upload Timing

(Weekly)15:00 of the fourth business day every week. (Monthly)Updated at approximately 3:00 p.m. on the day when data of the final week of the last month is posted.(Annual)pdated at approximately 3:00 p.m. on the day when data of the final week of the las

Historical Data

Last 10 years

Price

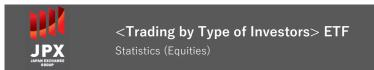
Free

For more details, please check below URL.

https://www.jpx.co.jp/english/markets/statistics-equities/investor-type/01.html

Contact

Tokyo Stock Exchange, Inc. Equities, Data Services 050-3377-7774 databank-geppou@jpx.co.jp



Contents

Trading by Type of Investors in ETF market.

Format

Excel	CSV	API	PDF	HTML	Other
0			0		web

Channel

JPX Website

Data Frequency

Yearly and monthly

Upload Timing

(Monthly)15:00 of the eighth business day every month.(Yearly)Updated at approximately 3:00 p.m. on the day when data of the final month of the last year is posted.

Historical Data

Last 10 years

Price

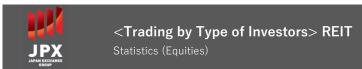
Free

For more details, please check below URL.

https://www.jpx.co.jp/english/markets/statistics-equities/investor-type/02.html

Contact

Tokyo Stock Exchange, Inc. Equities, Data Services 050-3377-7774



Contents

Trading by Type of Investors in REIT market.

Format

Excel	CSV	API	PDF	HTML	Other
0			0		web

Channel

JPX Website

Data Frequency

Yealy and monthly

Upload Timing

(Monthly)15:00 of the eighth business day every month.(Yearly)Updated at approximately 3:00 p.m. on the day when data of the final month of the last year is posted.

Historical Data

Last 10 years

Price

Free

For more details, please check below URL.

https://www.jpx.co.jp/english/markets/statistics-equities/investor-type/03.html

Contact

Tokyo Stock Exchange, Inc. Equities, Data Services 050-3377-7774



<Trading by Type of Investors> Investments in Listed Stocks by Nonresidential Investors (by region)

Statistics (Equities)

Overview

Contents

Trading by Type of Investors in equities market grouped by regions especially focusing on foreign investors.

Format

Excel	CSV	API	PDF	HTML	Other
0			0		web

Channel

JPX Website

Data Frequency

Yearly and monthly

Upload Timing

(Monthly)9:00 20th every month.(Yearly)Updated at approximately 9:00 a.m. on the day when data of the final month of the last year is posted.

Historical Data

Last 10 years

Price

Free

For more details, please check below URL.

https://www.jpx.co.jp/english/markets/statistics-equities/investor-type/04.html

Contact

Tokyo Stock Exchange, Inc. Equities, Data Services 050-3377-7774



Contents

Trading by Type of Investors in equities market.

Format

Excel	CSV	API	PDF	HTML	Other
0			0		web

Channel

JPX Website

Data Frequency

Yearly, monthly, and weekly

Upload Timing

(Weekly)15:00 of the fourth business day every week.(Monthly)Updated at approximately 3:00 p.m. on the day when data of the final week of the last month is posted.(Yearly)Updated at approximately 3:00 p.m. on the day when data of the final week of the las

Historical Data

Last 10 years

Price

Free

For more details, please check below URL.

https://www.jpx.co.jp/english/markets/statistics-equities/investor-type/index.html

Contact

Tokyo Stock Exchange, Inc. Equities, Data Services 050-3377-7774 databank-geppou@jpx.co.jp



Contents

Stock Quotations, When-Issued Transactions Quotations, Investment Trust Quotations, Straight Bond Quotations, and Convertible Bond Quotations

Format

Excel	CSV	API	PDF	HTML	Other
0			0		web

Channel

JPX Website

Data Frequency

Monthly

Upload Timing

the seventh business day every month

Historical Data

Last 10 years

Price

Free

For more details, please check below URL.

https://www.jpx.co.jp/english/markets/statistics-equities/price/index.html

Contact

Tokyo Stock Exchange, Inc. Equities, Data Services 050-3377-7774



Weekly Program Trading Report

Statistics (Equities)

Overview

Contents

Purchases and sales of shares related to program trading for the previous one-week period. "Program trading" denotes trading where orders to sell or buy 25 issues or more are placed at one time on the TSE's domestic stock auction market (in auction trading) (includes cases where there is no execution).

Format

Excel	CSV	API	PDF	HTML	Other
0			0		web

Channel

JPX Website

Data Frequency

Weekly

Upload Timing

15:30 of the third business day every week

Historical Data

Last 4 years

Price

Free

For more details, please check below URL.

https://www.jpx.co.jp/english/markets/statistics-equities/program/01.html

Contact

Tokyo Stock Exchange, Inc. Equities 050-3377-7566



Contents

In "Estimated/Settled", trading volumes etc. are shown by product or market section. In "Estimated/Settled", the trading day is displayed in the top left corner of the first page. "Estimated" includes the trading volume and other information of the day, and "Settled" includes these of four business days before the day. In "Stocks" and "Bonds", prices and trading volumes etc. are shown by individual issue.

Format

Excel	CSV	API	PDF	HTML	Other
			0		web

Channel

JPX Website

Data Frequency

Daily

Upload Timing

Daily

Historical Data

Last 1 year

Price

Free

For more details, please check below URL.

https://www.jpx.co.jp/english/markets/statistics-equities/daily/index.html

Contact

Tokyo Stock Exchange, Inc. Stocks / Convertible Bonds / Straight Bonds 03-3666-0141

kabuso-kaigi@jpx.co.jp



Monthly Statistics Report

Statistics (Fquities)

Overview

Contents

This report includes mainly the market statistics of securities traded on the Tokyo Stock Exchange.

Format

Excel	CSV	API	PDF	HTML	Other
			0		web

Channel

JPX Website

Data Frequency

Monthly

Upload Timing

9:00 21th every month

Historical Data

Last 10 years

Price

Free

For more details, please check below URL.

https://www.jpx.co.jp/english/markets/statistics-equities/monthly/index.html

Contact

Tokyo Stock Exchange, Inc. Equities, Data Services

050-3377-7774



Daily Index Arbitrage Report

Statistics (Equities)

Overview

Contents

Sales and purchases of shares and cash position related to arbitrage trading (total of all trading participants). "Arbitrage trading" is defined as a type of program trading which focuses on price differences between cash indices calculated solely based on domestic stocks listed on the Tokyo Stock Exchange and listed derivatives whose underlying assets are said indices (including derivatives listed on other stock exchanges besides TSE both in Japan and overseas, such as TOPIX Futures & Options, Nikkei 225 Futures & Options, Nikkei 300 Futures, etc.), and which involves opening, closing or adjusting opposite positions that are closely related to each other in terms of price in trading on the same day in both the cash and derivative markets, for the purpose of making a profit.

Format

Excel	CSV	API	PDF	HTML	Other
0			0		web

Channel

JPX Website

Data Frequency

Daily

Upload Timing

15:30 every day (data from 2 days before available)

Historical Data

Last 2 weeks

Price

Free

For more details, please check below URL.

https://www.jpx.co.jp/english/markets/statistics-equities/program/index.html

Contact

Tokyo Stock Exchange, Inc. Equities 050-3377-7566



[Japanese Only] Issues adopting buy/sell price based on Nyusatsu (auction), etc.

Kenri-Shori (Rights processing)

Overview

Contents

Issues for which price adjustment is made through an auction or other means under the "treatment of rights in margin trading" process

Format

Excel	CSV	API	PDF	HTML	Other
				0	web

Channel

JPX Website

Data Frequency

Each time

Upload Timing

13:00

Historical Data

Last 1 year

Price

Free

For more details, please check below URL.

https://www.jpx.co.jp/markets/equities/rights/01.html

Contact

Tokyo Stock Exchange, Inc. Equities 03-3666-0141



[Japanese Only] Issues adopting buy/sell price based on Bunkatsu-Hiritsu (split ratio)

Kenri-Shori (Rights processing)

Overview

Contents

Issues for which volume and price adjustments are made under the "treatment of rights in margin trading" process

Format

Excel	CSV	API	PDF	HTML	Other
				0	web

Channel

JPX Website

Data Frequency

Each time

Upload Timing

13:00

Historical Data

Last 1 year

Price

Free

For more details, please check below URL.

https://www.jpx.co.jp/markets/equities/rights/index.html

Contact

Tokyo Stock Exchange, Inc. Equities 03-3666-0141



Disqualfied Issues

List of Standardized/Loan Margin Trading Issues

Overview

Contents

- · Issues Disqualified for Standardized/Loan Margin Trading
- · Loan Margin Trading issues in grace period for disqualification
- Loan Margin Trading issues for which grace period for disqualification has been removed

Format

Excel	CSV	API	PDF	HTML	Other
				0	web

Channel

JPX Website

Data Frequency

Each time

Upload Timing

Each time

Historical Data

Latest (Delete historical data regulary)

Price

Free

For more details, please check below URL.

https://www.jpx.co.jp/english/listing/others/margin/01.html

Contact

Tokyo Stock Exchange, Inc. Equities 03-3666-0141



Selected Issues

List of Standardized/Loan Margin Trading Issues

Overview

Contents

List of Standardized/Loan Margin Trading Issues

Format

Excel	CSV	API	PDF	HTML	Other
0				0	web

Channel

JPX Website

Data Frequency

Each time, monthly

Upload Timing

HTML is updated each time and excel is updated on the 5th every month

Historical Data

Last 3 years

Price

Free

For more details, please check below URL.

https://www.jpx.co.jp/english/listing/others/margin/index.html

Contact

Tokyo Stock Exchange, Inc. Equities

03-3666-0141



API Service for Last Sales Information

API Service for Last Sales Information

Overview

Contents

Last Sales Information (information for which 20 minutes or more has elapsed since distribution from TSE market information system. For details, please refer to the Service Guide and connection specifications) of listed company shares on the TSE, Fukuoka Stock Exchange and Sapporo Securities Exchange is provided in API. This service enables users to acquire or externally distribute Last Sales Information by acquiring the information directly from the information provision system developed and maintained by JPX Market Innovation & Research, Inc. through connection via the Internet.

Format

Excel	CSV	API	PDF	HTML	Other
		0			

Channel

API

Data Frequency

Each time

Upload Timing

Each time

Historical Data

On the day

Price

Please contact us

For more details, please check below URL.

https://www.jpx.co.jp/english/markets/paid-info-equities/realtime/06.html

Contact

Tokyo Stock Exchange, Inc. Equities, Data Services

api-service@jpx.co.jp



arrowhead System Stats

Alternative Data Service

Overview

Contents

Operation status data on arrowhead Matching Engine servers. Based on your market access, the contents can be different. Please contact us for details.

Format

Excel	CSV	API	PDF	HTML	Other
	0				FTP

Channel

Cloud

Data Frequency

Daily

Upload Timing

Please refer to the service guide

Historical Data

From 1 June 2020

Price

JPY 300,000/month -

For more details, please check below URL.

https://www.jpx.co.jp/english/markets/paid-info-equities/alternative/index.html

Contact

JPX Market Innovation & Research, Inc. Client Services

jpx-alternativedata@jpx.co.jp



Contents

From earnings meetings, analyst briefings, and shareholder meetings, comprehensive English and local language transcripts, in addition to detailed event data, will be made available.

Format

Excel	CSV	API	PDF	HTML	Other
			0		web

Channel

Cloud

Data Frequency

Each time

Upload Timing

Each time

Historical Data

From 27 April 2016

Price

Please contact us

For more details, please check below URL.

https://www.jpx.co.jp/english/markets/paid-info-equities/misc/01.html

Contact

JPX Market Innovation & Research, Inc. Frontier Development 03-3666-0141

eventtranscript_sa@jpx.co.jp



TSE Timely Disclosure Corpus

TSE Timely Disclosure Corpus Service

Overview

Contents

With the aim of utilizing machine translation, etc. to meet the growing need for disclosure in English, TSE provides corpus data made from timely disclosure. Corpus is an accumulation of digitized natural language sentences utilized for research on natural language processing, etc. and in recent years, employed especially for machine translation.

Format

Excel	CSV	API	PDF	HTML	Other
	0				

Channel

Cloud

Data Frequency

Yearly

Upload Timing

Yearly

Historical Data

From 2010

Price

JPY 2,000,000-

For more details, please check below URL.

https://www.jpx.co.jp/english/markets/paid-info-equities/misc/02.html

Contact

JPX Market Innovation & Research, Inc. Frontier Development

03-3666-0141

inf_dev@jpx.co.jp



Contents

Current price, trading volume, trading value, every quote price and size, number of orders at every price point, size and number of Conditional Close Orders at every price point of TSE (all issues excluding straight bonds and TOKYO PRO-BOND Market), Fukuoka Stock Exchange and Sapporo Securities Exchange)(all issues excluding bonds)

Format

Excel	CSV	API	PDF	HTML	Other
					Other

Channel

FLEX

Data Frequency

Each time

Upload Timing

Each time

Historical Data

Please contact us

Price

Please contact us

For more details, please check below URL.

https://www.jpx.co.jp/english/markets/paid-info-equities/realtime/index.html

Contact

Tokyo Stock Exchange, Inc. Equities, Data Services 050-3377-7859 mains@jpx.co.jp



Contents

Open/high/low/close prices (per session), trading volume, trading value, VWAP, pre-open/quote prices/sizes (10 best quote prices/sizes and accumulated quote sizes beyond 10th best quotes), market order size, parity, and theoretical price for warrant bonds, ToSTNet Trading Information, etc. of TSE (all issues excluding straight bonds and TOKYO PRO-BOND Market), Fukuoka Stock Exchange and Sapporo Securities Exchange)(all issues excluding bonds)

Format

Excel	CSV	API	PDF	HTML	Other
					Other

Channel

FLEX

Data Frequency

Each time

Upload Timing

Each time

Historical Data

Please contact us

Price

Please contact us

For more details, please check below URL.

https://www.jpx.co.jp/english/markets/paid-info-equities/realtime/index.html

Contact

Tokyo Stock Exchange, Inc. Equities, Data Services 050-3377-7859 mains@jpx.co.jp